



Guidelines to support HIV-affected individuals and couples to achieve pregnancy safely: Update 2018

Authors:

Natasha E.C.G. Davies¹ Gail Ashford² Linda-Gail Bekker^{3,4} Nomathemba Chandiwana¹ (D Diane Cooper⁵ © Silker J. Dyer⁶ © Lauren Jankelowitz⁷ Otty Mhlongo⁸ Coceka N. Mnyani⁹ (Muhangwi B. Mulaudzi⁷ Michelle Moorhouse¹ Landon Myer¹⁰ **6** Malika Patel⁶ Melanie Pleaner¹ Tatiana Ramos⁷ Helen Rees¹ Sheree Schwartz^{1,11} Jenni Smit9 Doreen S. van Zyl12

Affiliations:

¹Wits Reproductive Health and HIV Institute, Faculty of Health Sciences, University of the Witwatersrand, South Africa

²Wits Donald Gordon Medical Centre, South Africa

³The Desmond Tutu HIV Centre, Institute of Infectious Disease and Molecular Medicine, University of Cape Town, South Africa

⁴Department of Medicine, Faculty of Health Sciences, University of Cape Town, South Africa

⁵School of Public Health, University of Western Cape, South Africa

⁶Department of Obstetrics and Gynaecology, Groote Schuur Hospital, Faculty of Health Sciences, University of Cape Town, South Africa

Read online:



Scan this QR code with your smart phone or mobile device to read online.

Foreword

In June 2011, the Southern African HIV Clinicians' Society, together with an expert working group, developed the *Guidelines on Safer Conception in Fertile HIV-Infected Individuals and Couples*. Since then, interventions to manage and prevent HIV have evolved and, similarly, options for safer conception have expanded. These updated guidelines provide healthcare providers with up-to-date information to support efforts to optimise safer conception care.

Key game changers between 2011 and 2018

- Safer conception has been incorporated into various national policies and strategies, including in South Africa, Kenya, Uganda and Botswana.^{2,3,4,5}
- In 2016, universal test and treat (UTT) was adopted in South Africa and other southern African countries.^{3,5,6} This makes provision for antiretroviral therapy (ART) initiation when people test HIV-positive, regardless of their CD4+ count. UTT improves health outcomes and contributes to treatment as prevention.
- Mounting evidence indicates that an undetectable viral load (VL) means that a person is
 not infectious^{7,8,9,10} (with certain provisions, such as ongoing treatment adherence and absence
 of sexually transmitted infections [STIs]). This is a key game changer that emphasises the
 importance of any HIV-positive partner being on ART and virally suppressed before they start
 trying to achieve pregnancy.
- Since 2013, Option B+ has been rolled out in many countries to provide lifelong ART for all HIV-positive pregnant and breastfeeding women to prevent mother-to-child transmission (MTCT) of HIV.^{11,12,13}
- Reassuring safety data are now available concerning ART exposure during pregnancy and breastfeeding, including efavirenz use.^{14,15,16}
- However, a new safety alert has emerged for dolutegravir use in women around the time of conception, with an indication of increased risk of neural tube defects (NTDs). Further research is needed but, in the interim, providers are recommended to avoid the use of dolutegravir in any woman who expresses a desire for pregnancy now or in the near future and to counsel all women of childbearing potential about the possible risks of becoming pregnant while taking dolutegravir. Providers should adhere to World Health Organization (WHO) or relevant local recommendations as they evolve.
- Tenofovir/emtricitabine (Truvada® and equivalent generics) has been registered for use as pre-exposure prophylaxis (PrEP) for HIV prevention among individuals at high risk of HIV infection by the National Regulatory Authorities of Kenya, Lesotho, Malawi, Namibia, South Africa, Zambia and Zimbabwe.¹⁷ Approval is pending in Botswana, Nigeria and Uganda, although their national health policies incorporate PrEP as a key prevention intervention.¹⁷
- The WHO recently recommended that tenofovir-based PrEP should be continued for pregnant
 and breastfeeding women who remain at substantial risk of HIV acquisition during this period.
 This recommendation is accompanied by an emphasis on continued pharmacovigilance for
 any adverse maternal or infant outcomes.¹⁸

Corresponding author: Natasha Davies, ndavies@wrhi.ac.za

Dates: Received: 17 Sept. 2018 | Accepted: 20 Sept. 2018 | Published: 18 Oct. 2018

How to cite this article: Davies NECG, Ashford G, Bekker L-G, et al. Guidelines to support HIV-affected individuals and couples to achieve pregnancy safely: Update 2018. S Afr J HIV Med. 2018;19(1), a915. https://doi.org/10.4102/sajhivmed.v19i1.915

Copyright: © 2018. The Authors. Licensee: AOSIS. This work is licensed under the Creative Commons Attribution License.



⁷Southern African HIV Clinicians' Society, South Africa

⁸KwaZulu-Natal Department of Health, South Africa

⁹Department of Obstetrics and Gynaecology, School of Clinical Medicine, University of the Witwatersrand, South Africa

¹⁰Division of Epidemiology and Biostatistics, School of Public Health and Family Medicine, University of Cape Town, South Africa

¹¹Department of Epidemiology, Johns Hopkins School of Public Health, United States

¹²Private practitioner, South Africa

- The combination of ART initiation in the HIV-positive partner with PrEP coverage in the HIV-negative partner until the positive partner is confirmed virally suppressed (VL < 200 copies/mL) and has been on treatment for at least six months has been shown to completely remove the risk of HIV transmission where adherence to both ART and PrEP is maintained.¹⁹
- Where the HIV-positive partner(s) are virally suppressed, then all other safer conception strategies become optional.
 Couples may, however, still choose to use other options, so the full range of strategies should still be offered to all HIV-affected couples to enable their informed choice.²⁰
- For the purposes of this guideline, an undetectable VL is considered any VL that is 200 copies/mL or less to allow for variable sensitivity of viral load assays across the region.⁷
- Increasing evidence shows that there is little to be gained by offering other assisted reproductive technologies and/ or sperm washing to avoid HIV transmission, if the HIVpositive partner is adhering to ART and is confirmed to be virally suppressed.²¹
- It is no longer considered necessary to refer couples with presumed normal fertility for assisted reproductive technologies such as sperm washing and intrauterine insemination (IUI) unless this is their choice and they are made aware of the costs involved.
- There is wider availability and access to long-acting reversible contraceptives, such as the subdermal contraceptive implant and the intrauterine contraceptive device (IUCD) – relevant because both allow immediate return to fertility on removal, unlike predominantly used hormonal injectables, which have a longer period for return to fertility. There are some drug interactions with ART, which are discussed in more detail below.²²

Introduction

In southern and sub-Saharan Africa, the majority of HIV-positive individuals are adults of reproductive age,²³ many of whom desire children^{24,25,26,27,28} and between 30% and 50% of them have an HIV-negative partner,^{29,30} although many may remain unaware of their own or their partner's status.^{31,32,33} Attempting natural conception, without using any HIV risk reduction strategies, places HIV-affected couples at increased risk of HIV transmission.²⁸ This likely contributes to regional estimates that up to 60% of new HIV infections occur in stable serodifferent couples.³⁴ Acknowledging the considerable overlaps between high HIV prevalence in reproductive-aged individuals, HIV transmission risks and active fertility desires, safer conception services need to be scaled up across the region.^{35,36}

Modern ART, which is highly effective, with lower toxicities and pill burden, ensures that HIV can be managed as a lifelong, chronic disease and that MTCT and infection of an HIV-negative partner can be almost entirely avoided if testing and treatment are effectively offered and utilised. With this in mind, the medical and ethical arguments previously used to deny the rights of HIV-positive women to become pregnant,

or HIV-positive men to have biological children, are becoming increasingly irrelevant.³³ Healthcare providers need to actively engage with people living with HIV (PLHIV), and their partners, to respect and support the fulfilment of their reproductive rights and desires. Parenting should now be normalised for any individual or couple affected by HIV. These guidelines attempt to provide practical information about how this goal can be achieved safely, with optimal health and minimal HIV acquisition risks for any uninfected partner and the resulting child.

The routine provision of appropriate contraception and safe prepregnancy planning support holds the potential to impact adult HIV testing and ART uptake, VL outcomes, adult HIV prevention efforts and the achievement of elimination of mother-to-child transmission (EMTCT).³⁵ It is one of the few cross-cutting interventions that can positively impact across numerous HIV and sexual and reproductive health programmes to the benefit of women, men and children. This requires accessible and safe fertility planning services and includes both the prevention of unplanned pregnancy through the use of appropriate contraceptive methods and the achievement of a planned, healthy pregnancy.

Scope of the guidelines

The guidelines are designed to assist healthcare providers to, first, identify clients' fertility desires and second, provide safe and effective pregnancy planning guidance to a presumed fertile couple who currently desire a child and where one or both partners are known to be living with HIV or are at possible risk of acquiring HIV because of having condomless sex with a partner(s) of unknown HIV status.

Both resource-limited settings, such as most public health sector facilities across the region, and resource-intensive clinical settings, including the private sector, where assisted reproductive technologies may be available, have been considered. However, even in resource-intensive settings, with effective ART and other risk reduction strategies, costlier assisted reproductive technology, for example, sperm washing, IUI and *in vitro* fertilisation (IVF), should no longer be considered necessary purely for the prevention of HIV transmission.^{20,21,35}

It is important to recognise infertility and refer individuals or couples who are unable to achieve pregnancy; however these guidelines do not cover the management of infertility.

It should be noted that much of what is covered in these guidelines is relevant to all couples desiring pregnancy.

Structure of the guidelines

The guidelines are presented in four sections.

The first section, 'Discussing fertility and childbearing with HIV-affected women and men', discusses how providers can raise the issue of fertility planning and help identify the desires of HIV-affected women and men in relation to preventing an unwanted pregnancy or planning a desired pregnancy.

The second section, 'HIV-affected clients who express a desire to have a child', focuses on the management of individuals and couples who desire pregnancy, with an emphasis on management of HIV and other comorbidities prior to attempting pregnancy. This section includes strategies for serodifferent and seroconcordant couples, as well as undisclosed individuals or individuals with an unknown status partner, to minimise risks of horizontal and vertical HIV transmission.

The third section, 'Clients with no immediate plans for a child', provides a very brief overview of contraceptive provision within the context of HIV for those who do not desire a child at present or in the future.

The fourth section, 'Additional considerations for optimising prepregnancy health', provides an overview of several additional service delivery issues, including prepregnancy counselling, basic assessment for underlying infertility, as well as management of comorbidities, pregnancy in older women and basic management if pregnancy is confirmed or a miscarriage occurs. Special considerations for the provision of counselling for HIV-affected single women, same sex and transgender individuals and couples desiring pregnancy are briefly covered.

A word on terminology used in the guidelines Safer conception

Safer conception is the term used throughout these guidelines to refer to the overall process of choosing one or more risk reduction strategies to try and minimise HIV transmission and acquisition risks while attempting to achieve a healthy pregnancy. Although in the field of fertility medicine the word conception is no longer used because it is not a distinct biological event,³⁷ for the purposes of these guidelines it was felt important to maintain continuity with existing literature and guidelines, which speak to safer conception with particular reference to minimising HIV risks during the time when an HIV-affected couple is attempting pregnancy.

HIV-affected individuals and couples

The term HIV-affected individuals and couples includes a range of HIV relationship combinations, all of which require specifically tailored support to minimise HIV risk and to maximise the possibility of a safe pregnancy. Couples may be in a mutually disclosed seroconcordant or serodifferent relationship, relationships where one or both partners have unknown HIV status or partnerships in which one individual is living with HIV and feels unable to disclose their status to their partner. HIV-positive and -negative individuals without a stable partner may also desire a child. HIV-affected men who have sex with men, women who have sex with women, bisexual and transgender individuals and couples may also

have reproductive desires requiring the support of healthcare providers. In high HIV prevalence settings all HIV-negative individuals who have a known positive or unknown status partner fall within this definition of 'HIV-affected' and should be offered safer conception services if they desire a child

Safe pregnancy

Safe or healthy pregnancy in this case refers to a minimised risk of HIV transmission to an uninfected partner and/or a foetus.

Horizontal HIV transmission

The transmission of HIV from one sexual partner to another is called *horizontal transmission*. It can also occur between people who inject drugs if they share injecting equipment.

Vertical HIV transmission

Vertical transmission is the transmission of HIV from motherto-child, either during pregnancy, labour and delivery or breastfeeding.

Condomless sex

These guidelines specifically use the term *condomless sex* as opposed to *unprotected sex* because, with the availability of ART and PrEP, when a couple undertake sexual intercourse without a condom they are not unprotected; they are simply using other measures to protect themselves and their partner from HIV transmission and acquisition. This distinction is important because the phrase *unprotected* or *unsafe* sex creates anxiety in couples and also implies unsafe and irresponsible behaviour when, in fact, many of these couples are very committed to doing everything possible to achieve pregnancy safely and reduce risk to the HIV-negative partner.

Timed condomless sex

Timed condomless sex is one safer conception strategy that individuals or couples may choose to use to reduce the total number of HIV risk exposures undertaken while trying to achieve pregnancy. With this strategy, condomless sex acts are limited to the peak fertile window, which occurs around the time that the female partner ovulates. This strategy has also been referred to as *timed periovulatory unprotected intercourse*.

Healthcare provider(s)

This term refers to all clinicians, including doctors and nurses, and other staff such as counsellors and community healthcare workers who provide contraception, fertility planning and prepregnancy services for people affected by HIV, as defined by their scope of practice.

Serodifferent (serodiscordant)

The guidelines use the term *serodifferent* instead of *serodiscordant* to describe relationships in which one partner is HIV-positive and the other is HIV-negative. Other terms

with the same meaning are *seromixed*, *mixed* status or *magnetic* couples. The term serodifferent is used in these guidelines rather than *serodiscordant* in response to the expressed preferences of PLHIV and their partners.

Disclosure and partial disclosure

In the context of these guidelines, *disclosure* is the process of revealing one's HIV status to another person. Disclosure may also involve telling another person about his or her HIV treatment, health status or VL.

Partial disclosure, for the purposes of this document, refers to a situation in which one partner has disclosed their HIV status but may not have told the other partner all of the details of their HIV history. This situation can commonly arise when an individual who already knows his or her status, and may be well established on ARVs, chooses to disclose by attending for couples testing and counselling with their partner as if testing for the first time.

Partial disclosure may also refer to other aspects of a person's history including previous pregnancies, children, miscarriages, terminations of pregnancy or failure to conceive with other partners.

Undetectable = uninfectious (U=U)

U=U is an abbreviation for *undetectable = uninfectious* or *untransmissible*. Over time, evidence has shown that if an HIV-positive person is well established on ART, adherent to treatment and has a recently confirmed, undetectable plasma VL, this person is considered uninfectious and will not transmit HIV (untransmissible).^{8,9,10} This is discussed further in Box 2.

Infertility

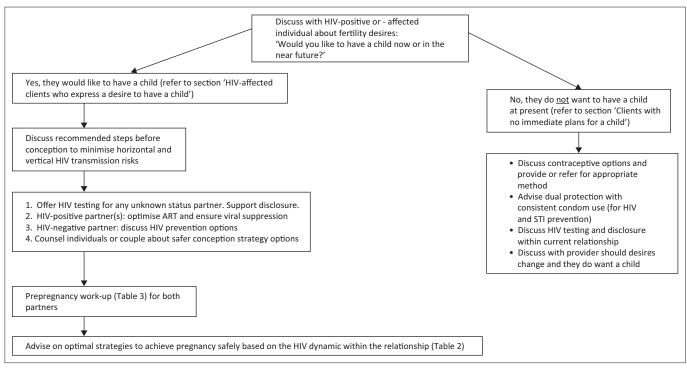
Infertility is defined as the failure to establish a clinical pregnancy after 12 months or more of regular, condomless sexual intercourse in a non-contracepting couple. Infertility may be a result of an impairment of a person's capacity to reproduce either as an individual or with his or her partner and can be a result of female factors, male factors or a combination of both.³⁷

Discussing fertility and childbearing with HIV-affected women and men

Despite improved quality of life and normal life expectancy resulting from effective ART, many HIV-positive and HIV-affected clients remain reluctant to discuss sexual activity, fertility and childbearing with their healthcare providers. ^{25,26,33} It is important for providers to provide culturally sensitive prepregnancy counselling (see Appendix 1) and reproductive health services. ^{2,27} Providers should be able to confidently initiate the discussion, create a conducive environment for open discussion and be able to provide fertility planning services tailored to the individual's or couple's goals and choices (section 'Important points to note when discussing fertility choices and desires', Figure 1 and Table 1).

Important points to note when discussing fertility choices and desires

- Normalise the discussion:
 - People may feel uncomfortable discussing sex, including their desire to prevent or plan for pregnancy, when one or both partners are HIV-positive. It is important to normalise this discussion, creating an honest and open atmosphere. 'Normalising' the discussion includes pointing out that many other PLHIV and uninfected people are grappling with these issues, and many have conceived. This communicates that the healthcare provider is non-judgemental and supportive of reproductive rights.
 - Frequent discussions about fertility choices make this a normal part of a consultation and acknowledge that fertility desires change over time.
- Offer HIV testing:
 - HIV testing and counselling for anyone with unknown HIV status (or repeat testing for those previously testing HIV-negative) should be revisited regularly over time.
- Focus on both partners and be sensitive to dynamics within the relationship:
 - Discussions about fertility planning (both the desire to achieve pregnancy or to prevent pregnancy) often focus on female clients. However, it is important to engage male clients as many men living with HIV wish to have children.³⁸ In some relationships, the male in the partnership has a strong influence over women's fertility-related desires and decisions, often determining when the next child will be planned or whether a reliable form of contraception will be used.^{39,40}
 - Couple-based HIV testing and counselling should be routinely encouraged. Efforts should be made to determine the HIV status of both partners; however, coercion and undue pressure should be avoided.
 - Although there are several advantages of involving partners, the provider needs to be sensitive to the fact that some women may not be able to convince their partner to come in; the provider should let the client make this decision.
 - Providers should be sensitive to issues relating to gender inequality and gender-based violence within relationships. It is important to provide a platform where both partners can agree on their desire to plan for, or prevent pregnancies, without any pressure being exerted on an unwilling partner. It can be helpful to have these discussions with each partner separately, as well as together, if possible, to ascertain if such imbalances are present.
- Encourage informed decision-making:
 - An important part of these discussions should be to ensure that all clients have a basic understanding of the menstrual cycle, HIV transmission, HIV



Source: Adapted from Bekker et al.1

ART, antiretroviral therapy; STI, sexually transmitted infections.

FIGURE 1: Approach to discussing fertility desires with HIV-affected individuals and couples.

TABLE 1: Additional factors to consider when discussing fertility intentions.

[Discuss health-related influences		iscuss options – where relevant	Discuss personal circumstances			
•	Client's health status especially in relation to achieving and maintaining pregnancy.	•	Explore alternative options for having a child other than achieving pregnancy, especially if client's history suggests underlying infertility, if it is a same-sex couple or a single person. Can include fostering, adoption and informally caring for a relative's child.		Current and desired number of children?		
•	Age – risks associated with advanced maternal age in women > 35 years (see section 'Identifying and managing comorbidities').			•	Number of children clients have with previous and current partners, including age, general health status?		
•	Previous attempts to achieve pregnancy. How long did it take to achieve pregnancy?				HIV status of children and whether well on ART? Previous child bereavement(s)?		
•	Any previous pregnancy losses or terminations of pregnancy?			•	Current and future resources available to care for a child? Eligibility for childcare grant.		
•	Possibility of HIV transmission to partner and baby including importance of ART adherence and sustained viral suppression.			•	Relationship with current partner – does the other partner also want a child?		
•	Current method of contraception, and implications for return to fertility (injectable may take 6–9 months, all other methods, immediately after stopping or removing the method).			•	Partner, family and community influences on fertility desires?		

ART, antiretroviral therapy.

prevention options and how to achieve pregnancy safely with reduced risks of horizontal and vertical HIV transmission, as well as how to prevent unplanned pregnancy for those not currently desiring pregnancy. The uptake of contraceptive and safer conception services should be promoted as appropriate.

- The provider should seek to assist clients to arrive at their own informed choice about their fertility desires. Couples who are unsure of their fertility intentions should be encouraged and supported to access shorter-term contraception while they formulate a decision and discuss their plans during follow-up consultations.
- Providers should be trained to offer a range of effective prevention alternatives, including viral suppression with ART and PrEP.

- Counselling about fertility intentions is not a once-off event:
 - Providers should reassure clients that fertility intentions can change over time, and that they are welcome to revisit their decision and discuss any changes in the future. Providers should raise the issue of fertility intentions regularly and not rely on the client to do so.³³ Documenting decisions ensures continuity of care, particularly in busy public sector clinics where clients may be managed by different providers.

Concluding the discussion – Different outcomes require different approaches

• Individuals or couples who express a desire for pregnancy (see the section 'HIV-affected clients who express a desire

to have a child') should be supported in starting the process of achieving pregnancy safely, utilising appropriate risk reduction strategies to minimise horizontal and vertical HIV transmission or acquisition risks. Whatever the client's expressed desire, he or she should be encouraged, where possible, to return to the facility with his or her partner to enhance the provision of couple-based fertility counselling and services. However, this should not be a prerequisite for future access to services.

- Individuals and couples who do not currently desire a pregnancy (see the section 'Clients with no immediate plans for a child') should be provided with information about available contraceptive methods, HIV testing and effective HIV prevention options or HIV treatment. They should be encouraged to discuss any changes in their plans over time with their provider. Providers should also regularly revisit this discussion.
- Individuals and couples who are not yet sure of their fertility desires may require further counselling and shorter-term contraception, and the issue should be revisited again in the near future.

Working with couples

Clients often attend consultations on their own.
Discussions regarding fertility and planning for
pregnancy should be undertaken as appropriate – some
clients may prefer one-on-one to couple-based sessions.
There are several advantages to a couple-based approach
as outlined in Box 1.

Working with couples and disclosure

Engaging both partners together requires full HIV status disclosure. This can raise many issues about which a provider should be sensitive:

- Where full disclosure has not yet happened, providers should consider the possibility of partial disclosure. Partners should be consulted separately at least once to explore any undisclosed issues about which the healthcare provider should be aware. This may include HIV history (time of diagnosis and treatment initiation) and any previous terminations of pregnancy, miscarriages or failure to achieve pregnancy, with other partners. The provider should discuss with each partner individually what aspects may be relevant to disclose to their partner.
- In some situations, disclosure of HIV status is not possible and disclosure should not be considered a prerequisite of safer conception care and support. Disclosure can be

BOX 1: Advantages to a couple-based approach.

- · Partners may have similar or different expectations and needs.
- They may never have had an open discussion with each other about this before – respective views will have an important influence on fertility decisions.
- This approach assists couples to arrive at appropriately informed decisions about their mutually agreed upon fertility choices.
- The health of both partners is important and should be optimised as part of achieving pregnancy safely.
- Where a couple encounters difficulty in achieving pregnancy, it is important to involve both partners. Where possible, both partners should be referred for infertility investigations and interventions.

- associated with risks, including intimate partner violence (particularly for women) and relationship breakdown, with loss of economic support. These issues need to be taken into account when encouraging disclosure. Forced disclosure, or a judgmental approach towards non-disclosure, may cause the undisclosed individual to withdraw from care altogether, placing them and their partner at even higher risk of HIV transmission and poor health outcomes. Risks can still be mitigated even where disclosure has not occurred and the individual who has not disclosed should be optimally managed within this context.
- Couple-based HIV testing and counselling may represent a valuable opportunity to assist with supported disclosure, whereby the known positive individual tests with their partner as if for the first time. However, the resulting partial disclosure should be carefully noted to avoid inadvertent discussion of as yet undisclosed details about previous illnesses or ARV treatment history to the other partner.
- Despite the importance of a couple-based approach, it is not uncommon for providers to be approached by individuals who desire a child but either do not know the serostatus of their partner, may not have a regular partner or may have a partner who is not willing to engage in care. Providers should develop an approach that ensures these individuals are also able to achieve pregnancy as safely as possible in a non-judgemental, supportive environment (see section 'Integrated package of care', Table 3).
- Other issues relating to disclosure include previous pregnancies, miscarriages, abortions or difficulties in getting pregnant with other partners. These can be discussed with the client and support provided in his or her decision as to how much he or she chooses to disclose to his or her current partner.

HIV-affected clients who express a desire to have a child

Between 30% and 50% of HIV-positive individuals desire a child.^{24,25,26,27} Many may already be actively trying to achieve pregnancy at the time of clinical consultation. In supporting these individuals, there are a number of considerations that need to be taken into account.

These guidelines focus on low-cost, low-technology strategies. For those clients who can access more resource-intensive options, such as sperm-washing with IUI, IVF or intracytoplasmic sperm injection (ICSI), these may also be considered. However, where there are no concerns about infertility, these interventions may not add any additional benefit, add extra cost and unnecessarily medicalise what can now be a safe, natural process. ^{21,35} Where available, these assisted reproductive technologies may provide additional options for couples who have suspected or confirmed underlying infertility. Identifying such couples is discussed briefly in the fourth section, 'Additional considerations for optimising prepregnancy health'.

BOX 2: The concept of U=U.

In the era of effective ART, the most effective strategy is to ensure that any HIV-positive partner is established on ART, adherent to treatment and has a recently confirmed undetectable plasma viral load (VL). In this situation, the person is considered U=U, meaning undetectable = uninfectious or untransmissible.

U=U is further explained as follows:

'When ART results in viral suppression, defined as less than 200 copies/mL or undetectable levels, it prevents sexual HIV transmission. Across three different studies, including thousands of couples and many thousand acts of sex without a condom or pre-exposure prophylaxis (PrEP), no HIV transmissions to an HIV-negative partner were observed when the HIV-positive person was virally suppressed. This means that people who take ART daily as prescribed and achieve and maintain an undetectable viral load have effectively no risk of sexually transmitting the virus to an HIV-negative partner'.

U.S. Centers for Disease Control & Prevention, Dear Colleague Letter (September, 2017)⁴²

What is an undetectable viral load?

Results of key studies conclude that people with an undetectable VL, *below 200 copies/mL*, can be considered uninfectious or U=U. The actual VL results may vary depending on the sample collected and assay used but any result reported as < 200 copies/mL can be considered undetectable.

Source: Authors' own work. Prevention Access Campaign, Rodger et al., Cohen et al., Baeten et al. Cohen et al., Co

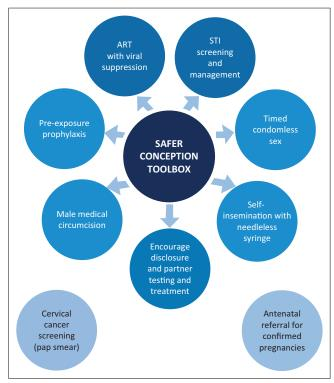
UTT and improved access to ART provide an important option for HIV prevention in serodifferent couples – as explained in Box 2.

In the context of U=U, all other safer conception strategies and approaches discussed in the following represent additional safety measures that should be offered to all couples and may assist those couples who remain anxious and prefer to use additional strategies for their own peace of mind.

However, these strategies do remain critically important options for those couples where viral suppression cannot be confirmed, because it is unavailable as a result of local resource constraints or where maintained VL suppression cannot be assured. They also apply during the period where the HIV-positive partner has not yet started or only recently started ART and is not yet virally suppressed. It is essential that providers remain aware that many HIV-positive people may not be able to attain an undetectable VL because of barriers to treatment access or adherence; others may have ART primary acquired drug resistance or secondary resistance as a result of previous ART exposure, and some may choose not to access HIV testing or, once diagnosed, may not feel ready to start treatment.7 In these situations, these other strategies, including PrEP for the HIV-negative partner, provide important options.

Achieving pregnancy as safely as possible – Choosing appropriate options

Figure 2 gives an overview of a range of strategies available to HIV-affected individuals or couples seeking to achieve pregnancy. The choice of strategies depends on what is appropriate, based on the HIV status of each partner, clinical considerations, available resources and, most importantly, client preferences (see section 'Integrated package of care', Table 3). Table 4, at the end of this chapter following the section 'Medical male circumcision', presents the recommended strategies for serodifferent, seroconcordant and sero-unknown couples in more detail.



ART, antiretroviral therapy; STI, sexually transmitted infections

FIGURE 2: Prepregnancy counselling: Prevention options.

ART with viral suppression and regular STI screening and management form the foundation of safer conception support. In cases where the partner's serostatus or VL is unknown, other modalities such as PrEP become critical.

Antiretroviral therapy, viral suppression and pregnancy planning

For couples who plan to achieve pregnancy through condomless sex, the most important determinant of HIV transmission risk is plasma HIV VL. Effective ART reduces the plasma and genital HIV VL in the infected individual to undetectable levels.⁴³ Plasma HIV levels generally correlate positively with the concentration of HIV in genital secretions, rectal mucosa and saliva, although inflammation can stimulate local replication,⁴⁴ which is why screening for STIs is such an important component of safer conception care.

Many HIV-affected couples still have much anxiety about trying to conceive in the context of HIV risk. It is important to share with them the robust evidence around U=U in order to provide evidence-based reassurance that they can, in fact, reduce the risk of HIV transmission between partners, and from mother-to-child, to zero if the positive partner or partners are established on ART and confirmed virally suppressed with maintained high levels of adherence over the long-term (see Box 2).⁷

Antiretroviral therapy initiation

 As per globally accepted WHO guidelines, all newly diagnosed HIV-positive individuals, and those known to have HIV infection but not yet accessing ART, should be counselled and initiated on ART as soon as possible as part of the UTT approach. The health benefits for the individual of starting ART soon after diagnosis, regardless of CD4+ count, as well as the impact on HIV transmission risk, must be explained to the individual or couple.⁴⁵

- Clients should be counselled about the importance of daily adherence to treatment.
- Antiretroviral therapy initiation should be undertaken as per existing local guidelines, with appropriate screening for underlying opportunistic infections and considering any contraindications to first-line therapy, including renal dysfunction.¹³
- Clients should be reassured that use of ART during pregnancy is considered safe. The benefits of sustained viral suppression far outweigh any potential minimal risks of abnormality in the foetus as a result of teratogenic effects.^{18,46}

Key information and recommendations regarding dolutegravir safety in the periconception period and early pregnancy

At the time of writing (September 2018):

- Preliminary findings from an observational study in Botswana suggest an increased risk of NTDs in infants born to women who conceived while taking dolutegravir.⁴⁷
 Previous data concerning dolutegravir exposure in pregnancy, including antiretroviral pregnancy registry data, clinical trials and post-marketing surveillance, had not reported any increased risk of NTDs.
- There is no evidence of safety concerns with dolutegravir use beyond eight weeks of the first trimester. Women can be safely initiated on dolutegravir if they are already pregnant and beyond eight weeks.
- This dolutegravir safety signal highlights the importance of integrating routine fertility intentions screening into HIV care for women of childbearing potential.
- It is imperative that providers be aware of local guidelines relating to dolutegravir use around the time of conception and early pregnancy.
- As further evidence related to the safety of dolutegravir around the time of conception and early pregnancy is likely to emerge in the future, we strongly advise that readers consult the most recent national or international guidance on this specific question.
- This guideline promotes the woman's right to choose whether to use dolutegravir or efavirenz, based on access to appropriate information about potential dolutegravir safety concerns and how this relates to her own fertility intentions
- The Southern African HIV Clinicians' Society (SAHCS) recommends that:
 - A woman-centred approach should be adopted: healthcare providers should give women information and options to allow for informed choices about using lifelong ART regimens.
 - All women of childbearing potential who are being considered for dolutegravir initiation must be counselled about the possible risks of becoming

- pregnant while on dolutegravir and should be screened for active fertility intentions.
- All women of childbearing potential who do not have active fertility intentions should be advised about the importance of using a reliable contraceptive method and should be actively linked to the relevant services. These women should also be advised to discuss with their ART provider should their fertility intentions change at any time in the future or if they are planning to discontinue a reliable form of contraceptive.
- Women, including adolescents, of childbearing potential who desire pregnancy or are unable or choose not to access reliable contraception should be counselled about the potential risks and benefits of a dolutegravir- versus efavirenz-based ART regimen and offered the choice. Documentation of this discussion, including consent for those choosing dolutegravirbased ART, is essential.
- Women, including adolescents, on effective contraception or not of childbearing potential may initiate dolutegravir-based first-line ART.
- All pregnant (from eight weeks after conception) and breastfeeding women, including adolescents, may initiate dolutegravir-based first-line ART.
- Any HIV-positive woman of childbearing potential who is already on dolutegravir and plans to become pregnant should be adequately counselled about the potential risks and benefits of dolutegravir- versus efavirenz-based ART and offered the choice of dolutegravir- or efavirenz-based ART. This discussion should be documented, along with consent from those women opting for dolutegravir-based ART.
- Providers should make clinical notes of any discussion, particularly if a woman of childbearing potential chooses to start dolutegravir so that, in the event she does become pregnant on dolutegravir, there is documentation of NTD risk counselling.
- If pregnancy is confirmed in the first eight weeks while a woman is taking dolutegravir, she should be adequately counselled about the potential risks and benefits of dolutegravir- versus efavirenz-based ART and offered the choice of dolutegravir- or efavirenz-based ART. This discussion should be documented, along with consent from those women opting for dolutegravir-based ART. The risk and benefits of switching during pregnancy should also be discussed. Switching is associated with a small risk of viraemia in a previously virologically suppressed patient, which may result in risk of MTCT and resistance.
- For those women opting for efavirenz-based ART, once beyond eight weeks, a woman who does achieve pregnancy may consider switching to dolutegravir in order to benefit from its more robust nature throughout the rest of pregnancy, breastfeeding and lifelong. However, risk and benefits of switching during pregnancy should also be discussed. Switching is associated with a small risk of viraemia in a previously virologically suppressed patient, which may result in risk of MTCT and resistance.

x - / partner ?

y where possible or beat testing for

if engaged and

May not be

- Women who become pregnant on dolutegravir should be referred for evaluation of birth defects including NTDs, using foetal ultrasound examination around 18-20 weeks gestation. Should a NTD or other congenital abnormality be identified, counselling about the option to terminate the pregnancy should be provided. Continuation or switch of dolutegravir will depend on the gestation at which pregnancy is confirmed. If the woman is already beyond eight weeks in the first trimester, dolutegravir can be safely continued.
- A specialist opinion should be sought for women taking dolutegravir as part of second- or thirdline ART regimens, where options to switch may be limited.
- Any adverse outcome observed in a woman of childbearing potential who is on dolutegravir must be actively reported to the provider's relevant pharmacovigilance or regulatory body so that more data pertaining to dolutegravir safety can be accumulated to inform future recommendations. Where possible, all outcomes, including normal outcomes, should be reported to the relevant body to enable more rapid accumulation of safety data.

Recommended duration of antiretroviral therapy before attempting to achieve pregnancy

- Several fertility guidelines recommend that the HIVpositive partner(s) should be on ART for at least six months before attempting pregnancy to ensure sustained viral suppression. 18,20,35 This is particularly important in settings without access to VL monitoring as those who start with higher VLs pretreatment may need longer to suppress and there is no way to confirm this.
- It is important to counsel couples from the outset to manage their expectations around timelines and that the advice is, where possible, to wait until the HIV-positive partner has been on ART for six months. Short-term contraception should be offered to individuals or couples during this waiting period and consistent male or female condom use should be emphasised.
- Some couples may find it difficult to wait this long. There are two options in this situation:
 - Where VL monitoring is available, the VL may be checked at three months on ART. If viral suppression is confirmed, the couple may begin attempting pregnancy at this point, provided strict treatment adherence is emphasised.
 - PrEP may be used as a prevention bridge for serodifferent couples to cover them until the HIVpositive partner has been on ART for at least six months or until VL is undetectable (this is described further in the section 'Achieving pregnancy as safely as possible – Choosing appropriate options', Table 2).19
- Clients already established on ART: If available, the VL should be rechecked to confirm viral suppression before pregnancy attempts are undertaken. If not virally suppressed, treatment should be optimised as per

Strategy	Serodifferent: known M-/F+	Serodifferent: known M+/F-	Seroconcordant: both known +	Sero-unknown: index + / partner ?	Sero-unknown: index
HIV testing	Recommend repeat testing of male at first visit and at least three-monthly during pregnancy attempts until risk exposure ends.	Recommend repeat testing of female at first visit and at least three-monthly during pregnancy attempts and any resulting pregnancy and breastfeeding.	N/A	Explore HIV disclosure to unknown partner, encourage HIV testing of partner where possible.	Encourage HIV testing unknown partner. Repringative index partner three-monthly.
Appropriate ART with confirmed viral suppression or at least six months treatment with full adherence	`	`	`	`	✓ For unknown partner i tests HIV-positive
STI screening and management†	>	`	>	>	>
PrEP	Recommended if HIV-positive partner not confirmed VL < 200 copies/mL σ r not on ART \geq 6 months with optimal adherence σ r client preference	Recommended if HIV-positive partner not confirmed VL < 200 copies/mL or not on ART ≥ 6 months with optimal adherence or client preference	N/A	If unknown partner engages in testing and confirmed HIV-negative, offer as per known serodifferent couples	Recommended if partr untested or is newly di needs to be establishe
MMC	Recommended for all HIV-negative males; discuss the potential benefits for HIV-positive males	e potential benefits for HIV-positive males			
Timed condomless sex	Recommended if positive partner(s) not confirmed V	Recommended if positive partner(s) not confirmed VL < 200 copies/mL or viral load monitoring unavailable or client preference May not be practical but can discuss	or client preference	May not be practical but can discuss	
Self-insemination with needleless syringe	`	N/A	N/A	N/A	Discuss if male index. No practical.
Disclosure or partner engagement support;	`	,	`	`	`
Cervical cancer screening (as per local guidelines)	`	*	`	`	`
Early linkage to ANC care if pregnancy confirmed	`	`	`	`	`

partners, but disclosure and partner attendance are not requirements for safer conception service provision ARR7, antiretroviral therapy; PrEP, pre-exposure prophylaxis; VL, viral load; MMC, medical male circumcision; ANC, antenatal care; STI, sexually transmitted disease; N/A, not applicable.

Individual or couple should be offered and discussed so that the client(s) can make an informed choice of which strategy, or combination of strategies, they would prefer to use during pregnancy attempts. An informed choice of which strategy, or combination of strategies, they would prefer to use during pregnancy attempts. A local strategy of socass service, where possible, contact or trace absent partner streens positive for any STI.

All clients who admit defined to safely do so. All clients attending alone should be encouraged to come with their partners, but disclosure and partner attendance are not requirements for safer conception service provision have not disclosed should be supported to safely do so. All clients attending alone should be encouraged to come with their partners, but disclosure and partner attendance are not requirements for safer conception service provision.

current guidelines and the individual or couple should be encouraged to wait for viral suppression to be confirmed before attempting to achieve pregnancy. Where possible, viral suppression should be confirmed after three months following a switch to any new ART regimen. There should also be evidence of sustained high levels of adherence and immune reconstitution, where necessary, before the couple starts trying for pregnancy. Where the HIV-positive partner is not virally suppressed despite more than six months on ART, PrEP should be offered with caution because of the possibility that accumulating antiretroviral drug resistance may be driving the detectable VL. In this situation PrEP may not be effective as resistant virus may be transmitted to the HIV-negative partner, as has been seen in some case reports of PrEP failure. 48,49,50 However, as these case reports emphasise, transmitted resistance remains very rare and PrEP has been proven effective for huge numbers of people at risk of HIV infection with very few failures reported globally to date.

- Viral load monitoring and switching of regimen: In couples trying to achieve pregnancy, VL monitoring should be conducted at least six-monthly to ensure sustained viral suppression. In resource-intensive settings, this may be increased to three-monthly, in line with current prevention of mother-to-child transmission (PMTCT) guidelines where pregnant and breastfeeding women are monitored every three months:
 - Viral load > 1000 copies/mL³: advise to wait until viral suppression is (re)established. Explore barriers to adherence and resolve if possible. Discuss the implications of a detectable VL, including possible transmission of drug resistance, and provide support for improved adherence. Many clients will (re) suppress at this point if provided with adequate counselling and adherence support.
 - A repeat VL should be taken after one month of supported adherence to confirm (re)suppression. If the second VL remains > 1000 copies/mL, or there has not been at least a one-log drop in the VL value, then the possibility of treatment failure because of drug resistance should be considered, and switching from first-line ART to a recommended second-line option, as per current guidelines, should be undertaken.¹³
 - Should a regimen switch be required, the couple should again be advised to wait until suppression of VL is established on the new regimen. Consistent condom use should be encouraged and the risk of transmitting a resistant strain of virus explained to both partners, whether in a serodifferent or seroconcordant relationship, as reinfection with a resistant virus may occur.
 - Viral loads between the limit of detectability (assay dependent) and 1000 copies/mL are associated with a very low risk of transmission and hence a couple may be advised that they could continue trying to achieve pregnancy provided they are willing to accept this very low risk. Condomless sex acts should be limited

to the periovulatory fertile window to minimise risk exposure. Information about assisting clients to determine their fertile window is provided later in this document (see Appendix 2). The client should be provided with adherence support and his or her VL should be monitored more closely, preferably three-monthly, to ensure that the low-level viraemia is not the beginning of treatment failure with a subsequent rise in VL.⁵¹ The provider must also ensure comprehensive and regular STI screening as any concurrent, active STI in either partner would increase the risks of HIV transmission in this context.⁵² Serodifferent couples in this situation may also choose to use PrEP as an additional strategy.

Antiretroviral drugs in pregnancy

We recommend standard first-line, second-line and third-line regimens be used in pregnancy.⁶ Based on the accumulated evidence, we endorse the WHO guidance that efavirenz can safely be used in pregnancy and in women who intend to become pregnant.14 Their guidance was based on a metaanalysis that found that the incidence of NTDs and all congenital abnormalities among women exposed to efavirenz in the first trimester was similar to that of the general population.¹⁵ The FDA category D classification of efavirenz, and accompanying package insert, should be discussed with women, explaining that this was based on animal studies; human cohort studies have not demonstrated an increased risk of congenital abnormalities, but there is a background low risk of congenital abnormalities in all pregnancies, unrelated to drugs.53 Providers are also referred to the section 'Key information and recommendations regarding dolutegravir safety in the periconception period and early pregnancy' which presents recommendations pertaining to dolutegravir use in women of childbearing potential.

Providers are encouraged to maintain high levels of pharmacovigilance, reporting any adverse outcomes seen in women on any ART drug during pregnancy (for either treatment or prevention) to their local ART pregnancy registry.

HIV-positive women not yet on antiretroviral therapy and confirmed pregnant

Many countries, including South Africa, have implemented UTT ART guidelines so all people testing positive for HIV should be offered immediate ART, regardless of their CD4+ count or clinical staging. Prior to this, South Africa had implemented the Option B+ PMTCT strategy, which made provision for any women commencing ART during pregnancy to then continue ART lifelong. ANY HIV-positive woman presenting pregnant before HIV diagnosis or ART initiation should be initiated as soon as possible, preferably on the day that pregnancy is confirmed, and then reviewed in one week to follow up on baseline bloods and continue with treatment literacy and adherence counselling. Refer for antenatal care (ANC)/PMTCT services as soon as pregnancy is confirmed or as early as possible in pregnancy.

Similar to horizontal transmission, viral suppression is critical to reduce the likelihood of vertical HIV transmission to the foetus *in utero* or to the infant during delivery. The longer a woman is on ART during pregnancy, the better the outcomes – for herself and for her infant – because of an increased likelihood of an undetectable VL at delivery, thus preventing peripartum MTCT.^{54,55} Undetectable VL also reduces the risk of HIV transmission during breastfeeding as well as transmission to any serodifferent partner during this time.

Pre-exposure prophylaxis

Pre-exposure prophylaxis for serodifferent and sero-unknown couples

It is recognised that for many women, the involvement of their male partners in couples counselling and testing or in any part of the health system remains a challenge. 56,57,58 While health systems grapple with the challenge of developing male-attractive health services, it is important that HIV-seronegative women and their unborn offspring be protected even when there are demands for condomless sex.

There is now considerable evidence that PrEP, in the form of tenofovir and emtricitabine, effectively prevents HIV transmission in serodifferent couples. ^{59,60} Studies have also shown efficacy with tenofovir alone, but to date WHO recommendations are for the combination of tenofovir and emtricitabine.

PrEP may thus offer additional risk reduction for the HIV-negative partner in a serodifferent relationship or be the only protection option in some cases. However, evidence and careful modelling have shown that PrEP would be unlikely to provide additional risk reduction benefit where the HIV-positive partner has been on ART for at least six months with optimal adherence or has confirmed viral suppression < 200 copies/mL by formal laboratory or point of care monitoring. In this situation, the risk of HIV transmission is already considered to be so low that PrEP would not add a further benefit.⁶¹

However, PrEP is advisable in the following circumstances:

- while the HIV-positive partner is becoming established on ART, referred to as a 'bridge'¹⁹
- where the HIV-positive partner does not want to engage in care or refuses ART
- where the HIV-negative partner has concerns about the reliability of their HIV-positive partner's adherence to treatment
- where VL monitoring is not available and there are concerns that the HIV-positive partner may not be virally suppressed, for example if there are known to be occasional interruptions to drug supply that are beyond the individual's control
- if the HIV-negative partner wishes for additional protection despite confirmed viral suppression and is concerned about condomless sex timed to the fertile window

- where the HIV-negative partner is unable to ascertain their partner's HIV status and so may be exposed to unknown HIV risks if embarking on condomless sex
- in any situation where the HIV-negative partner in a serodifferent or sero-unknown relationship chooses, after counselling, to use PrEP because of personal preference.

Using pre-exposure prophylaxis for HIV prevention

- HIV-negative individuals opting to use PrEP should be managed according to existing PrEP guidelines.⁵⁹
- Important points include the following:
 - Confirmation of HIV-negative status and screening for signs or symptoms of acute HIV seroconversion before PrEP initiation.
 - Screening for underlying renal dysfunction and hepatitis B infection.
 - Counselling about current recommendations on daily use of PrEP to ensure effectiveness.
 - The pharmacokinetic modelling data that have been used to estimate the dosing period required before protection varies from seven to 21 days. This should be discussed with clients and, where possible, given the non-urgent situation, it would be advisable to recommend initiating PrEP at least 20 days prior to trying to achieve pregnancy.⁵⁹ Therefore, a lead in time of a minimum of 20 days is recommended for females and for male partners in heterosexual relationships who will be undertaking condomless vaginal-penile sex. No data currently exist concerning time to attain effective tissue levels in men who do not have sex with men.^{62,63,64}
 - Pre-exposure prophylaxis should be continued daily while trying to achieve pregnancy and for one month after returning to consistent condom use to cover a 28-day period since the last known HIV risk exposure.
 - Repeat HIV testing should be conducted at least three-monthly during PrEP use.

Pre-exposure prophylaxis and pregnancy

Where pregnancy is confirmed in a woman taking PrEP, the risks and benefits of continuing PrEP should be carefully discussed. There is currently no clear evidence of harmful effects resulting from significant *in utero* foetal exposure to tenofovir or emtricitabine. A systematic review that included studies observing HIV-negative and hepatitis B-positive women who took tenofovir and emtricitabine treatment throughout their pregnancies provided reassuring evidence including the following:⁶⁵

- no difference in low birth weights between tenofovir and control regimens
- no increase in reported birth defects (for both HIVinfected and not infected women)
- no significant difference in infant growth
- no significant impact on maternal health.

However, increased neonatal mortality risk with tenofovir exposure has been noted in two studies in relation to significantly higher very preterm delivery (< 34 weeks) and associated neonatal mortality when women were taking a tenofovir-based ART regimen compared to non-tenofovir ART regimen.^{65,66} There also remains a need to assess longer-term infant growth and bone effects.

A limited number of PrEP studies including HIV-negative women who became, or were already, pregnant when taking PrEP are starting to emerge with similarly reassuring data to that seen among women using tenofovir or tenofovir and emtricitabine (Truvada®) for HIV or hepatitis B treatment. 18,67,68,69,70

Based on the accumulating evidence, the risks for pregnant or breastfeeding HIV-negative women using PrEP for HIV prevention are thought to be minimal and are outweighed by the prevention benefit where the woman remains at substantial risk of acquiring HIV during this time.⁷¹ It is important to explain to women who are taking PrEP and are confirmed pregnant that most current evidence is based on women using tenofovir or tenofovir and emtricitabine (Truvada®) as a form of treatment for an existing infection (HIV or hepatitis B), not as a prevention strategy. The woman's risk of HIV acquisition during pregnancy and breastfeeding should be carefully considered and, where a woman remains at substantial risk of HIV infection, SAHCS, in alignment with recent WHO recommendations, advises that the woman be maintained on PrEP throughout pregnancy and during breastfeeding. This is particularly important for women who cannot negotiate consistent condom use and where the partner is either of unknown HIV status in a high HIV prevalence setting or known to be HIV-positive but not accessing care, not virologically suppressed or not adhering optimally to treatment. The benefits of continuing PrEP throughout pregnancy and breastfeeding in order to avoid seroconversion in the pregnant or breastfeeding woman, with consequent significant risk of MTCT, are considered to far outweigh any potential risk of tenofovir or emtricitabine exposure to the foetus or breastfed infant.^{59,60,65}

Note for South African providers: Currently the National South African Department of Health (DoH) Guidelines do not recommend PrEP during pregnancy because of regulatory issues as the Medicines Control Council regulatory approval includes a paragraph stating that PrEP use is contraindicated in pregnancy. Studies are currently underway to increase the exposure of pregnant and breastfeeding women to tenofovir-based PrEP and it is hoped that the DoH guidelines will soon be updated to synchronise with WHO recommendations. In this context, the final decision should be made through full consultation between clinician and client with a balanced consideration of risks and benefits.

Oral tenofovir-based PrEP is also considered safe in breastfeeding because:

- Transfer of tenofovir from maternal plasma to breast milk is limited.
- Infant exposure was found to be > 200 times lower than the proposed infant therapeutic dose.

 Tenofovir was not detected in 94% of infant plasma samples.^{71,72}

Note: Pre-exposure prophylaxis use in pregnancy should be accompanied by high levels of pharmacovigilance. Providers are strongly encouraged to report any adverse maternal or infant outcomes to their national regulatory authority and any established PrEP or ART safety registry or committee.

The importance of HIV retesting

- All HIV-negative partners, whether choosing to take PrEP or not, should be retested regularly for HIV. It is recommended that this be done at least every three months during pregnancy attempts.
- HIV acquisition during pregnancy, and immediately following pregnancy, remains high despite increased access to, and initiation of, ART in the general population.
- In South Africa, the maternal HIV incidence rate was 10.7 per 100 person years (PY) and 12.4 per 100 PY in urban health facilities in 2013.^{73,74}
- In a recent meta-analysis, MTCT risk was significantly higher among women with newly acquired HIV infection during pregnancy or breastfeeding compared to those already known to be HIV-infected in the post-partum period (odds ratio [OR] 2.9, 95% confidence interval [CI] 2.2–3.9) or in the pregnancy and post-partum periods combined (OR 2.3, 95% CI 1.2–4.4).⁷⁵
- For females who achieve pregnancy, retesting should be continued at least three-monthly throughout pregnancy and breastfeeding, along with counselling about the continued use of risk reduction strategies to avoid seroconversion during pregnancy or the breastfeeding period, as this is associated with higher health risks to women (higher maternal morbidity and mortality) and very high risks of MTCT because of the high VLs seen during acute HIV infection.⁷⁵
- HIV-negative partners who have proven seroconversion at retesting should be initiated on ART, as per the UTT approach.
- As HIV self-screening becomes more widely available and acceptable,⁷⁶ this provides an important alternative for HIV-negative partners who may not want to attend a clinic to access regular testing. Education should be provided about reliable, quality assured self-screening brands as they become available in each country, as well as advice about how regularly to test and what to do should a self-screening result be positive. Any positive self-screening result must be confirmed according to standard algorithms for facility-based or community-based testing.⁷⁷

Post-exposure prophylaxis

Post-exposure prophylaxis (PEP) is recommended for accidental exposure to HIV, either occupational or non-occupational.⁷⁸ It is, however, no longer recommended as a key strategy for persons trying to achieve pregnancy because of the repeated risk exposures usually required to achieve pregnancy, which then necessitates repeated rounds

of PEP. Any individual trying to achieve pregnancy who presents for PEP after condomless sex within the last 72 hours should be provided with a single course of PEP as per existing guidelines. They should then be counselled and offered to transition to daily PrEP, if available, as a preferred prevention method because of the expectation of repeated HIV risk exposures as they continue to try and achieve pregnancy.

Other components of prepregnancy workup

Table 3 (see section 'Integrated package of care') shows recommended basic investigations that may be undertaken in primary care facilities as part of prepregnancy workup in both resource-limited and resource-intensive settings.

Integrated package of care

Integrated care should be strongly supported. Clients should be counselled prior to their prepregnancy workup about these investigations and why they are important for their health.

These investigations include the following:

- HIV-related investigations.
- Syphilis and hepatitis B screening, haemoglobin measurement and physical examination including a full genital examination to identify any signs of STIs.
- A Papanicolau (Pap) smear should be performed for all women who do not have a documented normal result within the recommended screening period, based on national cervical cancer screening guidelines. Abnormal pathology, including high grade squamous intraepithelial lesions, should be managed according to national guidelines⁷⁹ prior to trying to achieve pregnancy, and the couple should be advised to defer pregnancy attempts until the abnormal result has been managed further and any healing following excisional biopsy has taken place (which usually takes six weeks).
- Should a woman require extensive excision, including cone biopsy, there may be a slightly increased risk of pregnancy loss, preterm delivery and preterm premature rupture of membranes, and the client should be counselled about this.80 Good communication should be maintained between the cervical cancer screening and gynaecology team and the safer conception provider to

- ensure appropriate follow-up should pregnancy be achieved. National guidelines should be consulted to inform referral of women with abnormal pathology to the appropriate specialised services.
- Basic investigations may be extended, where resources allow, to include a full screen for TORCH infections (toxoplasmosis, rubella, CMV, herpes simplex and other congenital infections), along with a full hepatitis screen and full blood count.

Sexually transmitted disease screening and treatment

All males and females should be screened, using a basic questionnaire⁸¹ for new STI symptoms at each visit. If either partner is confirmed, or suspected, to have an STI then both partners should be managed according to local guidelines. The treatment course must be completed before pregnancy attempts begin. In most settings, STI screening and management will be based on the syndromic approach.81 However, because of the high rate of asymptomatic STIs seen in many populations,82 if available, tests for Chlamydia trachomatis, gonorrhoea (Neisseria gonorrhoeae), Trichomonas vaginalis, syphilis and herpes simplex virus-2 should be performed and any positive results managed by treating the client and his or her partner according to current treatment algorithms.

Effective STI screening is not only important for HIV transmission risk reduction but also to avoid the negative consequences of STI infections during pregnancy. These include higher risks of miscarriage, intrauterine growth retardation, premature labour and delivery, and the possibility of neonatal, congenital STI infection.83

Timed condomless sex

- Timed condomless sex is an additional safer conception strategy that may be used by some couples.35 It is recommended for all HIV-affected couples where an undetectable VL cannot be confirmed.
- The risk of STI transmission or acquisition when condoms are not used should always be noted.
- In those couples where U=U applies one or both partners are HIV-positive with a sustained undetectable VL and maintained adherence - careful timing of condomless sex to the woman's peak fertile days is no longer considered

TABLE 3: Prepregnancy screening for HIV-positive individuals desiring a child in resource-limited and resource-intensive settings.

Female partner

- Viral load on ART
- Syphilis and hepatitis B serology
- Syndromic screening for other STIs or †hepatitis A, B and C serology, syphilis, gonorrhoea, chlamydia, trichomonas, HSV-2 screening Haemoglobin or †full blood count
- Visual inspection of the cervix and pap smear/VIA in absence of documented normal result Non-communicable diseases screen (hypertension, diabetes, weight review, †cholesterol)
- †CMV, rubella, toxoplasmosis
- †If infertility suspected or no pregnancy after six months, refer for fertility assessment
- Male partner
- Viral load on ART
- CD4+ count Syphilis and hepatitis B serology
- Syndromic screening for other STIs or †hepatitis A, B and C, syphilis, gonorrhoea, chlamydia, trichomonas, HSV-2 screening
- Non-communicable diseases screen (hypertension, diabetes, weight review, †cholesterol)
- †If difficulty conceiving: refer for semen analysis and fertility assessment

VIA, visual inspection with acetic acid; CMV, cytomegalovirus; HSV, herpes simplex virus; ART, antiretroviral therapy; STIs, sexually transmitted infections; HPV, human papilloma virus. Note: CD4+ count is not required for ART eligibility but rather to assess HIV advancement and immunological well-being. †, Screening that is typically only available in resource-intensive settings.

necessary. This is because correctly identifying the days of peak fertility can be difficult and restricting couples to certain days may not actually increase their chances of conceiving and may instead create confusion and/or stress within the relationship by disrupting their usual patterns of intercourse. In presumed fertile, U=U couples, it may be best to avoid such 'meddlesome' activity84 and leave the couple to have regular condomless sex without strict timing.

- Although viral shedding in semen has been reported to occur even in men who are fully suppressed on ART,85 recent evidence indicates that this detectable virus in seminal fluid may be particles of HIV RNA or DNA rather than entire, viable virions, which are required to be infectious; therefore, such detectable virus should not lead to HIV transmission.7
- Because some HIV-affected but U=U couples may prefer to reduce risk as much as possible, the pros and cons of timed coitus should be discussed with all couples.
- For seroconcordant and serodifferent couples where viral suppression is not possible, or cannot be confirmed, and for individuals with a partner of unknown HIV status, the option of having condomless sex timed to the window of ovulation in order to limit HIV risk exposure while trying to achieve pregnancy should be discussed. For most couples this is the most feasible risk reduction strategy available to them. Partners must be aware of the potential risk of HIV transmission or

- reinfection and should understand that this risk increases on a continuum – the higher the VL, the higher the risk of HIV transmission per condomless sex act.86 Couples should be offered information on how to time condomless intercourse to the peak fertile window (see Appendix 2).
- Couples should be informed that timed condomless sex should be combined with other risk reduction strategies, including ART adherence and, where appropriate and available, PrEP (see section 'Medical male circumcision', Table 4).
- For HIV-positive seroconcordant couples, the possibility of reinfection, or transmission of different or resistant viral strains, should be discussed, particularly if one partner is not virally suppressed and there is a concern about treatment failure and possible ART drug resistance. This may become more common as the HIV epidemic evolves and more individuals develop resistance to firstline therapy.

Self-insemination

- For male HIV-negative serodifferent couples an alternative to timed, condomless sex is intravaginal self-insemination.87 This technique is low cost, requiring only a clean, needleless syringe and a condom without spermicide or a clean specimen cup (see Appendix 3).
- The healthcare provider can teach the couple how to do this procedure in their own home:

to pregnancy attempts and monitor at least six-monthly throughout pregnancy attempts.

Provide support to try and engage female partner. Timed condomless sexual intercourse once male viral suppression confirmed as female status unknown.

TABLE 4: Summary of optimal risk reduction strategies for resource-limited and resource-intensive settings, according to the HIV status of the couple.

Serodifferent (male HIV-positive, Serodifferent (female HIV-positive, Sero-unknown (one partner has unknown HIV status) Seroconcordant (female and male HIV-positive) female HIV-negative) male HIV-negative) ART recommended for six Repeat HIV testing before ART recommended for six months Female HIV-negative female with unknown male status: months before attempting Repeat HIV testing throughout exposure period. pregnancy attempts begin before attempting pregnancy. partner pregnancy. Encourage high levels of throughout trying period and Encourage high levels of adherence. Offer PrEP. CD4+ monitoring as per national Provide support to try and engage male partner. throughout pregnancy and adherence. CD4+ monitoring as per breastfeeding. Begin trying once male viral load guidelines, recommended CD4+ > 200 cells/mL prior to pregnancy Timed condomless sexual intercourse. HIV-positive female with unknown male status: guidelines. Recommend confirmed undetectable. attempts ART recommended for six months before CD4+ > 200 cells/mL prior Timed condomless sexual If available, confirm undetectable attempting pregnancy. intercourse during fertile period viral load† and monitor at least to pregnancy attempts. Encourage high levels of adherence If available, confirm where undetectable viral load six-monthly while attempting CD4+ monitoring as per national guidelines and recommend CD4 > 200 cells/mL prior to pregnancy undetectable viral load and unconfirmed or couple chooses conception monitor at least six-monthly. Timed condomless sexual as adjunct. Where undetectable viral load Consider PrEP, particularly if male unconfirmed, or as an adjunct If available, confirm undetectable viral load† prior intercourse where partner newly on ART (< six measure chosen by couples, timed to beginning pregnancy attempts and monitor at undetectable viral load months), not engaged in ART condomless sex limited to peak least six-monthly while trying. unconfirmed or couple care, adherence concerns or fertile window \it{or} intravaginal Provide support to try and engage male partner. chooses as adjunct. heightened anxiety or where viral self-insemination using condoms Timed condomless sexual intercourse once female load monitoring unavailable without spermicide *or* sperm viral suppression confirmed as male partner status Consider sperm washing and collection with intrauterine insemination.† intrauterine insemination. † , ‡ Repeat HIV testing before HIV-negative male with unknown female status: • Repeat HIV testing throughout. Male · ART recommended for six ART recommended for six partner months before attempting months before attempting pregnancy attempts begin, throughout trying and at end of Offer PrEP. pregnancy. pregnancy. Encourage high levels of Encourage high levels of window period from last exposure. Provide support to try and engage female partner. adherence. Recommend male medical Timed condomless sexual intercourse. CD4+ monitoring as per CD4+ monitoring as per national circumcision. Encourage medical male circumcision. guidelines. If available, confirm undetectable Consider PrEP where female newly national guidelines HIV-positive male with unknown female status: If available, confirm established on ART (< six months). ART recommended for six months before viral load† before pregnancy undetectable viral load and not accessing treatment, no viral attempting pregnancy. attempts begin and monitor at monitor at least six-monthly load monitoring available Encourage high levels of adherence. CD4+ monitoring as per national guidelines. while attempting pregnancy. least six-monthly while trying. adherence concerns or high levels May opt for sperm assessment and of anxiety regarding HIV acquisition. If available, confirm undetectable viral load† prior sperm washing with HIV PCR.† Medical male circumcision may

PrEP, pre-exposure prophylaxis; ART, antiretroviral therapy; PCR, polymerase chain reaction.

Note: HIV testing and retesting to be conducted as per national guidelines and with high level quality assurance of testing processes. All female partners, regardless of HIV status, should be started

on folic acid supplementation (per local guidelines) prior to undertaking pregnancy attempts.

†, Options that are more commonly available in resource-intensive settings, although they may be available in resource-limited settings as well. Costly, may not improve HIV prevention, reduced conception rates per cycle compared with natural conception in couples where no fertility issues are identified.

- Couples should have timed sex using a condom (without spermicide), aspirate the semen from the condom using a needleless syringe and then insert the syringe into the vagina and slowly 'inject' the semen.
- The man can also masturbate and ejaculate into a clean specimen bottle from which the semen can be drawn up into the syringe and inseminated into the female's vagina within the hour, being kept at body temperature if there is any delay between ejaculation and insemination. Reassure couples that any child conceived will still be genetically the man's child, as this has been raised as a concern in some qualitative studies exploring community perceptions of this option.³⁸
- Alternatively, if the couple prefers, freshly collected semen can be brought to the clinic and vaginal insemination can easily be performed by the healthcare provider. The semen should be kept at body temperature in a clean specimen jar (not condom) and the couple should be helped at the clinic within the hour.
- Other HIV-affected couples may choose this technique
 if there is anxiety about HIV transmission when trying
 to conceive using condomless sex. However, for these
 couples, there is no additional HIV risk reduction benefit
 gained from using this technique. It may be an option
 for couples who experience sexual dysfunction arising
 because of anxiety about having condomless sex.

Sperm washing

In resource-intensive settings, a serodifferent couple with an HIV-positive male partner may opt to use sperm washing as a risk reduction strategy. Following sperm washing, the couple would need to undergo IUI, IVF or ICSI, which are costly and invasive procedures when compared to natural conception. Again, the pros and cons to this approach should be discussed with the couple. As the risk of timed condomless sex is now considered to be so low in the setting of viral suppression with ART, even couples in resource-intensive contexts may prefer to opt for natural conception and avoid the costs, hospital visits and stress that can be associated with utilising IUI or other assisted reproductive technologies.

Medical male circumcision

HIV-negative men should be counselled on the benefits of male circumcision as an additional HIV risk reduction strategy. There is also possibly a smaller benefit for partners of HIV-positive men in serodifferent relationships as circumcision may slightly reduce male-to-female HIV transmission risk. Medical male circumcision (MMC) also reduces the risks of some other STIs and cervical cancer in female partners. If medical male circumcision is performed, the couple should wait before trying to achieve pregnancy for at least six to eight weeks or longer if there is still discomfort to ensure complete healing of the circumcision wound.

Note: Across all groups, male and female partners (where engaged) should be screened regularly for STIs as per existing syndromic screening and management guidelines (or as per available tests and protocols). If a new STI is detected in either partner, pause pregnancy attempts until both partners have completed treatment.

Clients with no immediate plans for a child

Couples and individuals who wish to prevent a pregnancy in the near future should be offered a reliable contraceptive method of their choice, within a rights-based framework, as per existing national^{2,91} or global²² contraceptive guidelines.

Although fertility may be reduced, particularly in advanced HIV disease, the overall incidence of pregnancy is seen to increase following access to ART.⁹² Importantly, the rate of unintended pregnancy remains high among HIV-positive women, just as seen in the general population.⁹³

Access to contraception contributes to the goals of EMTCT by strengthening Pillar 2 of the PMTCT programme (prevention of unplanned pregnancies), which remains one of the weakest areas of PMTCT programme implementation in many countries.

Using contraception is also an option for couples who do wish to achieve pregnancy but where certain aspects of their health need to be optimised before pregnancy attempts are undertaken. Initiating short-term contraception in this situation may help to prevent pregnancy being achieved under suboptimal conditions and different contraception options should be discussed. Examples where this may be relevant include when the HIV-positive partner is taking treatment for an acute opportunistic infection such as tuberculosis or other infection such as bacterial STI; where the female's CD4+ count is still low but expected to improve; where the positive partner is only just initiating on ART and is not yet virally suppressed or where a new noncommunicable disease is diagnosed and treatment is being optimised. An important consideration is to use a method with immediate return to fertility, as summarised in Box 3 ('Special considerations when providing contraception to HIV-positive women' section). These couples should be encouraged to continue using male or female condoms as part of dual protection.

BOX 3: Expected return to fertility with different contraceptive methods.

If there are no concerns about underlying fertility issues:

- Hormonal contraceptive pills including combined oral contraceptive pill (COCP), progesterone only pill and emergency contraceptive pill, contraceptive implants and IUCDs are all associated with immediate return to fertility after discontinuation or removal.
- or removal.

 NET-EN: three to six months from date of last injection.
- DMPA: six to nine months from date of last injection.
 Male and female sterilisation: permanent, very low success rate with reversal.

Notes

- Up to 50% of women who discontinue the COCP are pregnant within three months.
- Following discontinuation of a hormonal injectable contraceptive, ovulation and pregnancy can occur before the normal menstrual cycle has been established.
- Fertility return varies depending on how long it takes a woman to fully metabolise the DMPA from her last injection. Women differ in how they metabolise DMPA so there is considerable variability in how long it takes for fertility to return after discontinuation ¹⁰⁰
- Return to fertility should be clearly explained it means that the menstrual cycle
 and ovulation return, but one's ability to get pregnant depends on many other
 factors.

Source: Author's own work. Adapted from World Health Organization²² and FHI360.¹⁰⁰ DMPA, depot medroxyprogesterone acetate; NET-EN, norethisterone enanthate; IUCDs, intrauterine contraceative devices.

Important points to note when providing contraception services

- Method selection will be based on medical eligibility,⁹⁴ screening and information about contraceptive choices.
- Clients should be encouraged to discuss any new plans to achieve pregnancy with their provider, so that contraception can be discontinued in conjunction with supportive interventions to ensure a safe, healthy pregnancy.
- Informed decision-making is key. Information about mechanisms of action, possible side effects and return to fertility after discontinuing a method should be provided. Myths and misconceptions should be addressed, particularly those relating to contraceptive use as a cause of infertility.
- Partner involvement should be discussed and supported if the woman requests; however, she may choose to make her decision independently of her partner.
- After a woman has given birth, a reliable method of post-partum contraception should be prioritised, with informed consent, to ensure that the next child, if desired, can be planned with appropriate spacing.
- All women should be encouraged to use dual methods, combining their contraceptive choice with the consistent use of male or female condoms to reduce the risk of HIV and STIs. Avoiding STIs, via consistent condom use, is an important consideration for women who may wish to have a child later, as STIs such as C. trachomatis are associated with both reduced fertility and risk of miscarriage and pregnancy complications, including intrauterine growth restriction, and premature labour and delivery.⁹⁵

Where an individual or couple communicates that they prefer not to use condoms, the following counselling messages should be covered:⁵⁹

- Where the HIV-positive partner is virally suppressed and/or the HIV-negative partner is on PrEP, not using a condom still has risks:
 - Undetectable VLs are dependent on ART adherence and need to be monitored.
 - Undetectable VL and/or PrEP prevents HIV transmission but does not prevent other STIs and pregnancy (unless reliable contraception is used).
- A regular STI screening and management plan should be confirmed with the client.
- Vaccination against all vaccine-preventable STIs, for example, hepatitis A and B and HPV, should be offered where possible.
- Information about emergency contraception should be provided.
- Information and counselling should be provided about rights and options in terms of safe abortion should an unintended pregnancy occur.

Special considerations when providing contraception to HIV-positive women

A range of detailed resources are available that provide guidance on contraceptive provision, including for women living with HIV.^{22,94} Key points are highlighted as follows:

- Numerous effective contraceptive options are available for safe use by women living with HIV. These include barrier methods (male and female condoms), hormonal injectables such as depot medroxyprogesterone acetate (DMPA) or norethisterone enanthate (NET-EN), combined oral contraceptive pills (COCP), subdermal contraceptive implants, intrauterine contraceptive device (IUCD) and levonorgestrel intrauterine system (LNG-IUS).^{2,91,94}
- Long-acting reversible contraceptive options, particularly
 the IUCD, should be encouraged where possible,
 especially among young women, because of fewer side
 effects, better adherence and immediate return to fertility
 following removal. The IUCD is also a recommended
 option for women who have completed their families but
 do not wish to access permanent sterilisation.
- Drug interactions, as per the WHO medical eligibility criteria (MEC) and country guidelines, need to be considered, for example:
 - 1. The efficacy of subdermal implants in preventing pregnancy may be compromised because of drug interactions with certain antiretroviral drugs, such as efavirenz, 6 and certain other enzyme-inducing tuberculosis (TB) and antiepileptic drugs. 7 Women who choose this as a method need to be counselled about the risks and the need for consistent male or female condom use as additional protection. However, there is no need to counsel against implant use or advise early removal of implants in women living with HIV.
 - Non-nucleoside reverse transcriptase inhibitors, particularly efavirenz, interact with the COCP such that there is a marginally higher rate of pregnancies seen in women on efavirenz and COCP, but the pregnancy rate observed was still considerably lower than among women on no form of modern contraception.96 Women on protease inhibitors did not have a significantly higher rate of pregnancy.^{96,98} The COCP should, therefore, remain an option for women on these ARVs and is preferable to being on no reliable contraception when the COCP is the woman's preferred choice. However, as with the subdermal implant, more extensive interactions are seen with TB drugs, particularly rifampicin, as well as antiepileptic medications, so these interactions should be reviewed before proceeding with a final choice for women on one or more of these medications. Again, dual prevention with consistent male or female condom use should be recommended to all women.
- There are various options for women and couples who do not want any further children in the future. These include long-acting reversible methods and voluntary male or female sterilisation. The latter should only be performed after thorough, non-coercive counselling to ensure there is full understanding that this option is permanent and not reversible and in compliance with national guidelines on voluntary male and female sterilisation.

It is also important to note that for HIV-negative women there are concerns that DMPA/NET-EN hormonal injectable contraceptives may be associated with an increased risk

Antiretroviral ther			rapy (ART)				un/di			. Cı	Current	
HIV-related* treatments or conditions→	NRTIs	NN	RTIs	Ritonavir or Ritonavir- boosted pls	Integrase inhibitors	Rifampicin or rifabutin	HIV disease stage I or II	HIV disease stage III or IV				purulent cervicities (women only gonorrhea
Contraceptive methods*↓	ABC, TDF, AZT, 3TC, DDI, FTC, D4T	ETR, RPV	EFV, NVP	RTV, ATV/r, LPV/r, DRV/r	RAL, DTG		Asymptomatic or mild clinical disease	adv	ere or anced disease	Excluding HIV infecti	or ch	nlamyo
DMPA (3-month injectable)												
Implants												
NET-EN (2-month injectable)												
Progestin-only oral contraceptives												
Combined oral contraceptives												
Combined injectables (1 month)												
Combined patch or ring												
Copper IUD ^{a,b}								1	С		С	
Hormonal IUD (LNG IUD or LNG- US) ^{a,b}								- 1	С		С	
Γubal ligation ^b							А		S	А		D
Vasectomy ^b							А		S			D†
Emergency contraceptive pills (ECPs) ^c												
For other eligibility conditions and conditions and conditions are determined by Available: http://www.who.int/repr						ontraceptive Us	e, 5th edition. (Seneva	: World	Health Org	anization	, 201
Category 1 No restrictions for u	se.				woman is not proves (Catego	clinically well o	n ART, an IUD s	hould	not be i	nserted un	il health	
Category 2 Generally use; some	follow-up may	be neede	ed.			additional clarifi	cation.					
Category 3 Usually not recomm appropriate method					ong liver enzyn	ne inducers (rifa	ampicin, efavire	enz) ma	y reduc	e the effec	iveness	
Category 4 The method should	not be used.					ntinuation: Eligil	pility category r	nav vai	v deper	nding on w	nether a	
Not restrictions (althought not for	ormally classified	by WHC	0).	wo	man is initiatin	g or continuing e same for initia	to use a metho	d. Wh	ere I or	-		
						behaviors are pare not reasons			tegory	2 (STI prev	alence or	
				A Ac	cept: No medic	cal reason to de	ny the sterilizat	tion pro	cedure		_	
FROM THE AMERICAN PEOPLE						edure should be and other med		a setti	ng with	an experie	nced ff	TICE OF IM
				D De	lay: The proced	dure is delayed	until the condit	tion is e	valuate	d and/or c	rrected.	
						sectomy should	,	,	e other	active STIs,	a scrotal	

Source: FHI36098

DMPA, depot medroxyprogesterone acetate; NET-EN, norethisterone enanthate; IUD, intrauterine contraceptive device; LNG IUD, levonogestrel intrauterine device; LNG-IUS, levonogestrel intrauterine system; ART, antiretroviral therapy; MEC, medical eligibility criteria; NRTIs, nucleoside reverse transcriptase inhibitors; NNRTIs, non-nucleoside reverse transcriptase inhibitors; NNRTIs, non-nucleoside reverse transcriptase inhibitors; STI, sexually transmitted infection; ABC, abacavir; TDF, tenofovir; AZT, zidovudine; 3TC, lamivudine; DDI, didanosine; FTC, emtricitabine; D4T, stavudine; ETR, etravirine; RPV, rilpivirine; EFV, efavirenz; NVP, nevirapine; RTV, ritonavir; ATV/r, atazanavir/ritonavir; LPV/r, lopinavir/ritonavir; DRV/r, darunavir/ritonavir; RAL, raltegravir; DTG, dolutegravir; DTG, dolutegravir

skin infection, balanaitis, epididymitis, or orchitis.

FIGURE 3: Contraceptive methods for HIV+ individuals, including those on antiretroviral therapy.

of HIV acquisition and transmission.⁹⁹ Any HIV-negative female who chooses this contraceptive option should be counselled about the importance of consistent condom use to prevent HIV-infection, the option of treatment as prevention where her partner is on ART and virally suppressed and the increasing availability of PrEP.

Additional considerations for optimising prepregnancy health

Identifying and managing comorbidities

 Both partners should be screened for any other comorbidities. • It is strongly recommended that HIV-positive women should have a CD4+ count of 200 cells/mL or more before considering pregnancy so that their risk of opportunistic infections and deteriorating health during the pregnancy can be minimised. However, many women with a CD4+ count lower than this have successfully carried a healthy pregnancy to term and, for some women, waiting until their CD4+ count has risen to over 200 cells/mL following ART initiation may not be possible, including if they have a slow response or are already over 35 years of age. In this situation the woman should be counselled about the risks of being pregnant with a lower CD4+ count and appropriate prophylaxis should be considered, including cotrimoxazole and isoniazid prophylactic therapy to prevent TB.

- HIV-positive partners should also be screened for opportunistic infections, in particular TB. Should an opportunistic infection be detected that requires a finite period of treatment, the couple should be encouraged to defer pregnancy attempts until the treatment course is complete and the individual has returned to full health.
- HIV-positive women who are on fluconazole because of a history of cryptococcal meningitis or positive cryptococcal antigen should be alerted to the risk of craniofacial and skeletal deformities following first trimester exposure to high-dose fluconazole. 101 Clients in this situation should be encouraged to defer pregnancy attempts until CD4+ reconstitution has been confirmed to be at least between 100 cells/mL and 200 cells/mL on two separate occasions so that the fluconazole prophylaxis can be safely discontinued without risk of cryptococcal disease relapse. 102 In the rare situation where CD4+ reconstitution above 100–200 cells/mL does not occur, the risks of continuing versus stopping fluconazole during the first trimester, if pregnancy is achieved, should be discussed.
- Screening should also be offered, where available, for chronic co-infections such as hepatitis B. Where hepatitis B infection is confirmed, this should be managed according to guidelines. 103 If the couple is confirmed hepatitis B serodifferent then the hepatitis B-negative individual should be offered immunisation before pregnancy attempts are undertaken; the hepatitis B-positive individual should be established on effective therapy and, where possible, the hepatitis B VL should be confirmed to be undetectable. Where the hepatitis B-positive individual is co-infected with HIV, the use of tenofovir and emtricitabine or lamivudine should prove sufficient for hepatitis B infection management as well. A female client with hepatitis B should have her hepatitis B VL monitored during pregnancy and the labour and delivery team should be alerted to the possibility of congenital hepatitis so that the newborn can be provided with immunoglobulin and immunisation, where available, as per current recommendations. 103 Where there is no evidence of hepatitis B infection or immunity (surface antigen and surface antibody negative) in either partner then vaccination should be considered, particularly in higher prevalence settings.
- Female clients should be screened for non-communicable diseases including hypertension and diabetes mellitus. Where present, blood pressure and/or glucose control should be optimised prior to pregnancy attempts being undertaken. Complex cases should be referred to the relevant specialist for assistance with management optimisation. Where feasible, acknowledging resource constraints, male clients should also be screened and managed for non-communicable diseases.
- Obesity is increasing globally. Should one or both partners
 be obese then possible ways to assist with appropriate
 weight reduction should be discussed. Obesity is
 associated with reduced fertility in both men¹⁰⁴ and

- women, ¹⁰⁵ and this may be an important motivational factor to encourage weight loss. Obese clients, especially pregnant women, should be screened regularly for hypertension and diabetes mellitus.
- For all other chronic conditions that require treatment throughout pregnancy, it is important to review all medications for potential teratogenicity, for example, anticonvulsant therapy, and switch to alternatives where possible or counsel the female client about the risks of continuing or stopping therapy where alternatives do not exist. All chronic conditions should be optimally managed before pregnancy attempts are undertaken.
- Prepregnancy counselling (see Appendix 1) should also include information about a healthy lifestyle, as well as the negative impact of smoking, excessive alcohol intake and recreational drug use on both fertility and pregnancy outcomes.
- Women who are 35 years and older should be counselled about the impact of advanced maternal age on fertility, first trimester miscarriage, pregnancy complications and pregnancy outcomes including stillbirth and chromosomal abnormalities, most notably trisomy 21 (Down syndrome).¹⁰⁶ Prenatal screening for foetal abnormalities, and other higher-level care, may be offered based on maternal age according to routine national antenatal care guidelines.
- All women should have a full obstetric history taken as part of the prepregnancy workup. Any woman with heightened obstetric risk should be referred to, or discussed telephonically with, a specialist obstetrician/ gynaecologist, where available, to ensure risks with any future pregnancy can be managed.

Deferring pregnancy for HIV-positive individuals or couples – Is it ever appropriate?

Ultimately the decision whether or not to achieve pregnancy rests with the client and providers should avoid personal judgements, especially concerning socio-economic or relationship status. However, there are medical circumstances in which a clinician should encourage the couple to consider deferring pregnancy, including the following instances:

- One or both partners are not virally suppressed, not consistently adherent to ART for at least six months or PrEP is not in use.
- There is suspicion of infertility and there are available resources to investigate and manage any underlying condition.
- There are relative medical contraindications to pregnancy.
- There is harmful substance use with motivation to stop use of the substance, allowing time to access rehabilitation support.
- The woman had a recent miscarriage.
- The woman has a CD4+ count below 200 cells/mL and only recently started ART, whereby there is still the possibility of immune reconstitution.

In these instances, clients should be encouraged to attempt pregnancy only once health has been optimised. Where absolute contraindications exist, making pregnancy permanently inadvisable, the couple needs to be counselled accordingly, including the availability of other options such as fostering and adoption.

Pregnancy should be avoided and other options sought when:

- There is evidence or confirmation of infertility.
- There are absolute medical contraindications to pregnancy.
- There is harmful substance use with no intention to stop substance use.

Expected time to pregnancy and fertility assessment

Trying to achieve pregnancy through condomless sex should only be undertaken if the couple are presumed fertile and expected to have a reasonable chance of achieving pregnancy. In contexts where resources are limited, this can be difficult to accurately assess. Where fertility potential is untested, the couple should try for at least six months before investigations are considered.

HIV itself can negatively impact male and female fertility. ¹⁰⁷ Fertility, although improved with ART, may not return to normal. In the female, HIV may be associated with anovulation, amenorrhoea and premature ovarian failure. In males, HIV may negatively impact testosterone levels, libido and may contribute to erectile dysfunction. ¹⁰⁷

Expected time to pregnancy

It is recommended that a presumed fertile, HIV-affected couple attempt pregnancy for at least six months before considering possible infertility.¹⁰⁸ The best chance of pregnancy is seen in the first six months of attempting pregnancy. 109 Although infertility is defined as the failure to achieve pregnancy after one year of regular, condomless intercourse, HIV-affected couples should be referred sooner, where referral options exist, to avoid prolonged HIV risk exposure. Failure to achieve pregnancy can be a considerable source of relationship stress so the provider should explain to any presumed fertile couple that, depending on age, up to 50% of couples in the general population will achieve pregnancy in the first six months, a further 30% – 40% of couples who continue trying will achieve pregnancy by 12 months and a further 5% – 15% will achieve pregnancy if they continue trying up to 24 months. Up to 5% – 10% of couples will not achieve pregnancy, suggesting underlying infertility.110,111

Pregnancy testing

It is recommended that female clients perform a pregnancy test, using a home testing kit or by consulting with their provider for testing, if they miss their next expected menstruation. Urine beta-human chorionic gonadotropin (BHCG) is a reliable test to confirm pregnancy.

Suspected infertility

Where infertility is suspected, it is important that couples understand that male and female causes of infertility are equally common and it should never be assumed that one partner is 'responsible' for difficulty in conceiving (see Table 5). 112 In 22% of couples the infertility is male cause only. In 31% it is female only, with secondary infertility being more common than primary. In 21% both partners have an underlying problem. In up to 14% of couples no cause is found and 12% of couples conceive while undergoing infertility investigations.

Fertility assessment in low-resource settings

A thorough history can detect warning signs of possible underlying fertility issues, including the following:

- previous history of STI
- no history of prior pregnancy despite regular condomless sex
- · previous ectopic pregnancy
- possible male factor infertility (e.g. previous vasectomy; undescended testis).

For guidance on how to take a detailed fertility history providers are referred to the following resource:⁸⁴ http://www.fertilitytool.com/tools/basic-tool-4-diagnose-infertility/support-tool-4-how-to-diagnose-infertility/action-1-take-infertility-history/. (Note: The FIGO fertility toolbox is an invaluable tool for providers working in all settings who find themselves managing clients with suspected or confirmed infertility.)

Where referral options for further investigation and management do not exist, couples should be counselled about the risks of trying, or continuing to try, to achieve pregnancy where infertility is suspected. Alternative parenting options or adjusting to the possibility of childlessness should be discussed.

Fertility assessment in high-resource settings

Where resources are available, clients with a history indicative of infertility, or who have already tried to conceive for more than six months, may be referred to specialist fertility services for further workup, including hormone profiles in women and semen analysis for male partners. Fallopian tube blockage is also a common cause of infertility, which can be readily investigated via a hysterosalpingogram

TABLE 5: Causes of female infertility in sub-Saharan Africa

Female	%
Bilateral tubal disease	41.9
Ovulatory disorders	17.9
No demonstrable cause	13.7
Pelvic adhesions	11.1
Acquired tubal abnormalities	10.3
Hyperprolactinaemia	4.3
Endometriosis	0.9

Source: World Health Organization¹¹²

and, if a uterine abnormality such as fibroids is suspected, then a pelvic sonar should be performed. Where a couple is confirmed to be infertile, they may be candidates for assisted reproductive technologies such as IVF, IUI or ICSI, although these are often either unavailable or unaffordable for the majority of people living in high HIV prevalence settings.

Managing safer pregnancy outcomes

When pregnancy is confirmed

- All female clients with confirmed pregnancy should be linked to their local antenatal care provider as soon as possible, preferably on the same day.
- HIV-positive female: repeat VL on the day pregnancy is confirmed to ensure sustained viral suppression. Emphasise treatment adherence throughout pregnancy and breastfeeding, providing reassurance about the safety of ART exposure during pregnancy.
- HIV-negative female: retest on the day of pregnancy confirmation and after the window period according to the last risk exposure. If the woman is on PrEP, discuss continuing versus returning to other HIV prevention strategies. Regular retesting, at least three-monthly, should be encouraged throughout pregnancy and breastfeeding, and HIV prevention strategies, including consistent condom use, should be encouraged.
- *HIV-positive male partner*: ensure the male partner remains linked to routine ART services. If eligible, he may benefit from joining an adherence club or other form of differentiated care for stable patients.
- HIV-negative male partner: retest on the day of pregnancy confirmation and at the end of the window period according to the last risk exposure.
- All couples should be encouraged to return to consistent condom use, not only for HIV transmission prevention but also avoidance of new STIs.
- Provide information about antenatal, intrapartum and postnatal care
 - Pregnancy confirmation provides the perfect opportunity to provide basic information about what to expect during the antenatal and postnatal periods in terms of VL monitoring or HIV retesting, management of the baby if they are HIV exposed and recommended infant feeding options.
- Ongoing male partner involvement should be encouraged, and male involvement should be supported by a conducive environment being provided in antenatal and postnatal care services. Male involvement has been shown to improve maternal and infant outcomes, overall and in terms of PMTCT.^{113,114}
- Provide information about safe infant feeding to lay a foundation for repeated counselling throughout pregnancy.¹¹⁵
- The female (and if possible, her male partner) should be advised about post-partum contraception to avoid future unintended pregnancy and to support appropriate spacing should another child be desired in the future.

- Couples who are engaged in safer conception care often become aware of their pregnancy very early on, sometimes at just 2–3 weeks gestation. Miscarriage remains a significant risk up until around 14 weeks of pregnancy and couples should be counselled about this possibility but reassured that there is little that can be done to prevent miscarriage. If miscarriage does occur, they should return straight to the clinic for appropriate management.
- The woman should be encouraged to remain on folic acid supplementation throughout at least the first three months of her pregnancy. Other antenatal supplements should be given as per local guidelines.

Counselling for those experiencing miscarriage

If an individual or couple returns to report a miscarriage, appropriate counselling should be provided and the woman managed as per local guidelines. It is important to acknowledge the disappointment and grief associated with miscarriage and to emphasise to the couple that no one is to blame and that early pregnancy loss is usually a result of an abnormality that occurred during early development of the foetus. Miscarriage is common, occurring in up to 25% of pregnancies. A couple is not at any increased risk of a further miscarriage unless they have had three or more miscarriages, at which point they should be referred to a specialist for further investigations. After a miscarriage, couples may want to start trying to conceive again straight away. It is recommended that the couple can start trying within three months from their loss, if they feel ready to do so.¹¹⁶ The preconception workup should be repeated to ensure that the couple are still 'safe' to start trying again.

Special situations

What if an HIV-positive woman desires a child but does not have a partner?

Options include insemination from alternative sperm sources such as a sperm bank or known male sperm donor (HIV status should be known), surrogacy or adoption. It is worth knowing what resources exist in your area, what the stipulated eligibilities are and what financial resources would be required.

A man or woman may also present without a stable partner, communicating their desire for a child. Whether they have one or multiple current, but not necessarily long-term, partners, they should still be offered all the available risk reduction strategies without judgement. Counselling should include a discussion about the increased risks associated with attempting to conceive via, or impregnate, multiple partners, if that is their chosen approach to fulfil their fertility intentions.

Men who have sex with men, transgender and female same sex couples

Options also exist for couples who may not be able to conceive naturally because they are in a same-sex relationship or one or both partners are transgender. Where necessary, further advice should be sought from the appropriate

specialist to support these couples to achieve their reproductive goals as they have the same reproductive rights as heterosexual couples. Options include surrogacy for same-sex male couples and sperm donation for same sex female couples. A transgender male who is in a relationship with a cis-male (Cis-male is a male whose gender identity corresponds to the biological identity assigned at birth) may still be able to conceive and carry the pregnancy to term and should remain engaged in care to appropriately manage hormone therapy throughout pregnancy.

Acknowledgements

Thanks to the Wits Reproductive Health and HIV Institute (Wits RHI), in particular Natasha Davies and Melanie Pleaner, for their support in writing and editing these guidelines. Thanks also to those working in the international safer conception community and the clients of safer conception services, who helped to inform these updated guidelines.

Competing interests

No funding or assistance was provided for this process. And no authors have any conflict of interest to declare.

Authors' contributions

N.E.C.G.D. was the committee chair and primary author of the guidelines. All other authors either reviewed and contributed to the manuscript electronically and/or attended a full-day committee meeting where the guidelines were discussed and developed. T.R., M.P. and M.M. edited the document to produce the final version.

References

- Bekker L-G, Black V, Myer L, et al. Guideline on safer conception in fertile HIV-infected individuals and couples. South Afr J HIV Med. 2011;12(2):31–44. https://doi.org/10.4102/sajhivmed.v12i2.196
- Department of Health Republic of South Africa. National contraception and fertility planning policy and service delivery guidelines. Pretoria: South African National Department of Health; 2012.
- National AIDS & STI Control Program Ministry of Health Kenya. Guidelines on use
 of antiretroviral drugs for treating and preventing HIV infections in Kenya.
 Nairobi: Kenyan Ministry of Health; 2016.
- 4. Ministry of Health Republic of Uganda. Consolidated guidelines for prevention and treatment of HIV in Uganda. Kampala Ugandan Ministry of Health; 2016.
- Ministry of Health Republic of Botswana. Handbook of the Botswana 2016 integrated HIV clinical care guidelines. Gabarone: Botswana Ministry of Health; 2016
- Meintjes G, Moorhouse MA, Carmona S, et al. Adult antiretroviral therapy guidelines 2017. South Afr J HIV Med. 2017;18(1):776. https://doi.org/10.4102/ sajhivmed.v18i1.776
- Prevention Access Campaign, Risk of sexual transmission of HIV from a person living with HIV who has an undetectable viral load. Messaging primer and consensus statement. Prevention Access Campaign; 2018 [cited 2018 Jun 31]. Available from: https://www.preventionaccess.org/
- Bavinton B, Grinsztejn A, Phanuphak N, et al. HIV treatment prevents HIV transmission in male serodiscordant couples in Australia, Thailand and Brazil. 9th International AIDS society conference on HIV science; Paris; 23–26 July 2017.
- Rodger AJ, Cambiano V, Bruun T, et al. Sexual activity without condoms and risk of HIV transmission in serodifferent couples when the HIV-positive partner is using suppressive antiretroviral therapy. JAMA. 2016;316(2):171–181. https:// doi.org/10.1001/jama.2016.5148
- Cohen MS, Chen YQ, McCauley M, et al. Prevention of HIV-1 infection with early antiretroviral therapy. N Engl J Med. 2011;365(6):493–505. Epub 2011/07/20. https://doi.org/10.1056/NEJMoa1105243

- Kalua T, Tippett Barr BA, van Oosterhout JJ, et al. Lessons learned from option B+ in the evolution toward 'test and start' from Malawi, Cameroon, and the United Republic of Tanzania. J Acquir Immune Defic Syndr. 2017;75(1):S43–S50. Epub 2017/04/12. https://doi.org/10.1097/QAI.000000000001326
- 12. Ministry of Health Malawi. Malawi guidelines for clinical management of HIV in children and adults. Lilongwe: Malawi Ministry of Health; 2011.
- National Department of Health Republic of South Africa. National consolidated guidelines for the prevention of mother-to-child transmission of HIV (PMTCT) and the management of HIV in children, adolescents and adults. Pretoria: National Department of Health; 2015.
- World Health Organization. Technical update on treatment optimization use of efavirenz during pregnancy: A public health perspective. Geneva: WHO; 2012.
- Ford N, Mofenson L, Shubber Z, et al. Safety of efavirenz in the first trimester of pregnancy: An updated systematic review and meta-analysis. AIDS. 2014;28(2): S123–S131. Epub 2014/05/23. https://doi.org/10.1097/QAD.0000000000000231
- Pillay P, Black V. Safety, strength and simplicity of efavirenz in pregnancy. SAJHIV Med. 2012;13(1):6. Epub 2012-03-13.
- AIDS Vaccine Advocacy Coalition (AVAC). PrepWatch country updates [homepage on the Internet]. 2018 [cited]. Available from: https://www.prepwatch.org/ scaling-up/country-updates/ Accessed: 12 June 2018
- World Health Organization. Preventing HIV during pregnancy and breastfeeding in the context of PREP. Geneva: WHO; 2017.
- Baeten J, Heffron R, Kidoguchi L, et al. Near elimination of HIV transmission in a demonstration project of PrEP and ART. Seattle, WA: CROI; 2015.
- Loutfy M, Kennedy VL, Poliquin V, et al. No. 354-Canadian HIV pregnancy planning guidelines. J Obstet Gynaecol Can. 2018;40(1):94–114. Epub 2017/12/25. https:// doi.org/10.1016/j.jogc.2017.06.033
- 21. Kawwass JF, Smith DK, Kissin DM, et al. Strategies for preventing HIV infection among HIV-uninfected women attempting conception with HIV-infected men United States. MMWR Morb Mortal Wkly Rep. 2017;66(21):554–557. Epub 2017/06/02. https://doi.org/10.15585/mmwr.mm6621a2
- 22. World Health Organization. Family planning: A global handbook for providers. Geneva: WHO and Johns Hopkins Bloomberg School of Public Health; 2018.
- UNAIDS. UNAIDS Data 2017 [homepage on the Internet]. 2017 [cited 2018 Jun 14]. Geneva. Available from: http://www.unaids.org/sites/default/files/media_asset/20170720_Data_book_2017_en.pdf
- Mantell JE, Exner TM, Cooper D, et al. Pregnancy intent among a sample of recently diagnosed HIV-positive women and men practicing unprotected sex in Cape Town, South Africa. J Acquir Immune Defic Syndr. 2014;67(4):S202–S209. Epub 2014/12/02. https://doi.org/10.1097/QAI.0000000000000369
- Cooper D, Moodley J, Zweigenthal V, Bekker LG, Shah I, Myer L. Fertility intentions and reproductive health care needs of people living with HIV in Cape Town, South Africa: Implications for integrating reproductive health and HIV care services. AIDS Behav. 2009;13(1):38–46. Epub 2009/04/04. https://doi.org/ 10.1007/s10461-009-9550-1
- Schwartz SR, Mehta SH, Taha TE, Rees HV, Venter F, Black V. High pregnancy intentions and missed opportunities for patient-provider communication about fertility in a South African cohort of HIV-positive women on antiretroviral therapy. AIDS Behav. 2012;16(1):69–78. Epub 2011/06/10. https://doi.org/10.1007/ s10461-011-9981-3
- Schwartz SR, Rees H, Mehta S, Venter WD, Taha TE, Black V. High incidence of unplanned pregnancy after antiretroviral therapy initiation: findings from a prospective cohort study in South Africa. PLoS One. 2012;7(4):e36039. Epub 2012/05/05. https://doi.org/10.1371/journal.pone.0036039
- Ngure K, Baeten JM, Mugo N, et al. My intention was a child but I was very afraid: Fertility intentions and HIV risk perceptions among HIV serodiscordant couples experiencing pregnancy in Kenya. AIDS Care. 2014;26(10):1283–1287. https:// doi.org/10.1080/09540121.2014.911808
- Chemaitelly H, Cremin I, Shelton J, Hallett TB, Abu-Raddad LJ. Distinct HIV discordancy patterns by epidemic size in stable sexual partnerships in sub-Saharan Africa. Sex Transm Infec. 2012;88(1):51–57. Epub 2012/01/18. https:// doi.org/10.1136/sextrans-2011-050114
- Allen SA, Chomba E, Karita E, Kilembe W, Inambao M, Streeb G. The contribution of HIV-discordant relationships to new HIV infections: A rebuttal. AIDS. 2011; 25(10):1341–1343; author reply 3–4. Epub 2011/06/11. https://doi.org/ 10.1097/QAD.0b013e32834835db
- Matthews LT, Moore L, Crankshaw TL, et al. South Africans with recent pregnancy rarely know partner's HIV serostatus: Implications for serodiscordant couples interventions. BMC Public Health. 2014;14(1):843. https://doi.org/10.1186/1471-2458-14-843
- Medley A, Garcia-Moreno C, McGill S, Maman S. Rates, barriers and outcomes of HIV serostatus disclosure among women in developing countries: Implications for prevention of mother-to-child transmission programmes. Bull World Health Organ. 2004;82(4):299–307. Epub 2004/07/21.
- 33. Beyeza-Kashesya J, Wanyenze RK, Goggin K, et al. Stigma gets in my way: Factors affecting client-provider communication regarding childbearing among people living with HIV in Uganda. PLoS One. 2018;13(2):e0192902. Epub 2018/02/21. https://doi.org/10.1371/journal.pone.0192902
- Coburn BJ, Gerberry DJ, Blower S. Quantification of the role of discordant couples in driving incidence of HIV in sub-Saharan Africa. Lancet Infect Dis. 2011;11(4): 263–264. Epub 2011/04/02. https://doi.org/10.1016/S1473-3099(11)70080-9
- Matthews LT, Beyeza-Kashesya J, Cooke I, et al. Consensus statement: Supporting safer conception and pregnancy for men and women living with and affected by HIV. AIDS Behav. 2017;22(6):1713–1724.

- Breitnauer BT, Mmeje O, Njoroge B, Darbes LA, Leddy A, Brown J. Community perceptions of childbearing and use of safer conception strategies among HIVdiscordant couples in Kisumu, Kenya. J Int AIDS Soc. 2015;18:19972. Epub 2015/06/17. https://doi.org/10.7448/IAS.18.1.19972
- Zegers-Hochschild F, Adamson GD, Dyer S, et al. The international glossary on infertility and fertility care, 2017. Hum Reprod. 2017;32(9):1786–1801. https:// doi.org/10.1093/humrep/dex234
- 38. Taylor TN, Mantell JE, Nywagi N, Cishe N, Cooper D. 'He lacks his fatherhood': Safer conception technologies and the biological imperative for fatherhood among recently-diagnosed Xhosa-speaking men living with HIV in South Africa. Cult Health Sex. 2013;15(9):1101–1114. Epub 2013/07/19. https://doi.org/10.1 080/13691058.2013.809147
- Sherr L. Fathers and HIV: Considerations for families. J Int AIDS Soc. 2010;13(2):S4. Epub 2010/06/25. https://doi.org/10.1186/1758-2652-13-S2-S4
- 40. Pintye J, Ngure K, Curran K, et al. Fertility decision-making among Kenyan HIV-serodiscordant couples who recently conceived: Implications for safer conception planning. AIDS Patient Care STDs. 2015;29(9):510–516. https://doi.org/10.1089/apc.2015.0063
- 41. Rujumba J, Neema S, Byamugisha R, Tylleskar T, Tumwine JK, Heggenhougen HK. 'Telling my husband I have HIV is too heavy to come out of my mouth': Pregnant women's disclosure experiences and support needs following antenatal HIV testing in eastern Uganda. J Int AIDS Soc. 2012;15(2):17429. Epub 2012/08/21. https://doi.org/10.7448/IAS.15.2.17429
- McCray E. Dear colleague: September 27, 2017 [homepage on the Internet]. 2017 [cited 2018 Jun 15]. Available from: https://www.cdc.gov/hiv/library/dcl/dcl/092717.html
- Ondoa P, Gautam R, Rusine J, et al. Twelve-month antiretroviral therapy suppresses plasma and genital viral loads but fails to alter genital levels of Cytokines, in a Cohort of HIV-infected Rwandan women. PLoS One. 2015;10(5):e0127201. Epub 2015/05/27. https://doi.org/10.1371/journal.pone.0127201
- Blish C, McClelland R, Richardson B, et al. Genital inflammation predicts HIV-1 shedding independent of plasma viral load and systemic inflammation. J Acquir Immune Defic Syndr. 2012;61(4):436–440. Epub 2012/08/11. https://doi.org/ 10.1097/QAI.0b013e31826c2edd
- 45. World Health Organization. Guideline on when to start antiretroviral therapy and on pre-exposure prophylaxis for HIV. Geneva: WHO; 2015.
- Zash R, Jacobson DL, Diseko M, et al. Comparative safety of antiretroviral treatment regimens in pregnancy. JAMA Pediatr. 2017;171(10):e172222. Epub 2017/08/08. https://doi.org/10.1001/jamapediatrics.2017.2222
- Zash R, Makhema J, Shapiro RL. Neural-tube defects with dolutegravir treatment from the time of conception. N Engl J Med. 379(10):979–981. https://doi.org/ 10.1056/NEJMc1807653
- Knox DC, Tan DH, Harrigan PR, Anderson PL. HIV-1 infection with multiclass resistance despite preexposure prophylaxis (PrEP). Conference on retroviruses and opportunistic infections (CROI); 2016 Feb 22–25; Boston, MA. Abstract 169a.B.
- Grossman H, Anderson P, Grant R, Gandhi M, Mohri H, Markowitz M. Newly acquired HIV-1 infection with multi-drug resistant (MDR) HIV-1 in a patient on tenofovir/emtricitabine-based PrEP. HIV Research for Prevention (HIVR4P 2016); 2016 Oct 17–19; Chicago, IL. Abstract OA0306LB.
- Special Broadcasting Service. World's fourth case of HIV infection while on PrEP reported in Victoria [homepage on the Internet]. 2017 [cited 2018 Jun 23]. Available from: https://www.sbs.com.au/topics/sexuality/agenda/article/2017/ 05/23/worlds-fourth-case-hiv-infection-while-prep-reported-victoria Accessed: 23 June 2018
- Hermans LE, Moorhouse M, Carmona S, et al. Effect of HIV-1 low-level viraemia during antiretroviral therapy on treatment outcomes in WHO-guided South African treatment programmes: A multicentre cohort study. Lancet Infect Dis. 2018;18(2):188–197. Epub 2017/11/22. https://doi.org/10.1016/S1473-3099(17) 30681-3
- 52. Ward H, Ronn M. Contribution of sexually transmitted infections to the sexual transmission of HIV. Curr Opin HIV AIDS. 2010;5(4):305–310. Epub 2010/06/15. https://doi.org/10.1097/COH.0b013e32833a8844
- Centre for Disease Control. Facts about birth defects [homepage on the Internet]. 2017 [cited 2018 Jun 23]. Available from: https://www.cdc.gov/ ncbddd/birthdefects/facts.html
- Read PJ, Mandalia S, Khan P, et al. When should HAART be initiated in pregnancy to achieve an undetectable HIV viral load by delivery? AIDS. 2012;26(9):1095–1103. Epub 2012/03/24. https://doi.org/10.1097/QAD.0b013e3283536a6c
- Mandelbrot L, Tubiana R, Le Chenadec J, et al. No perinatal HIV-1 transmission from women with effective antiretroviral therapy starting before conception. Clin Infect Dis. 2015;61(11):1715–1725. Epub 2015/07/23. https://doi.org/10.1093/ cid/civ578
- Rosenberg NE, Mtande TK, Saidi F, et al. Recruiting male partners for couple HIV testing and counselling in Malawi's option B+ programme: An unblinded randomised controlled trial. Lancet HIV. 2015;2(11):e483–e491. https://doi. org/10.1016/52352-3018(15)00182-4
- Morfaw F, Mbuagbaw L, Thabane L, et al. Male involvement in prevention programs of mother to child transmission of HIV: A systematic review to identify barriers and facilitators. Syst Rev. 2013;2:5. Epub 2013/01/17. https://doi. org/10.1186/2046-4053-2-5
- Mills E, Beyrer C, Birungi J, Dybul M. Engaging men in prevention and care for HIV/AIDS in Africa. PLoS Med. 2012;9(2):e1001167. Epub 2012/02/22. https://doi.org/10.1371/journal.pmed.1001167
- Bekker L-G, Rebe K, Venter F, et al. Southern African guidelines on the safe use of pre-exposure prophylaxis in persons at risk of acquiring HIV-1 infection. South Afr J HIV Med. 2016;17(1). Epub 2016-02-12.

- World Health Organization. Technical update on Pre Exposure Prophylaxis (PreP). Geneva: WHO: 2015
- 61. Hoffman RM, Jaycocks A, Vardavas R, et al. Benefits of PrEP as an adjunctive method of HIV prevention during attempted conception between HIV-uninfected women and HIV-infected male partners. J Infect Dis. 2015;212(10):1534–1543. Epub 2015/06/21. https://doi.org/10.1093/infdis/jiv305
- 62. Louissaint NA, Cao YJ, Skipper PL, et al. Single dose pharmacokinetics of oral tenofovir in plasma, peripheral blood mononuclear cells, colonic tissue, and vaginal tissue. AIDS Res Hum Retroviruses. 2013;29(11):1443–1450. Epub 2013/04/23. https://doi.org/10.1089/aid.2013.0044
- 63. Patterson KB, Prince HA, Kraft E, et al. Penetration of tenofovir and emtricitabine in mucosal tissues: Implications for prevention of HIV-1 transmission. Sci Transl Med. 2011;3(112):112re4–re4.
- Radzio J, Aung W, Holder A, et al. Prevention of vaginal SHIV transmission in macaques by a coitally-dependent Truvada regimen. PLoS one. 2012;7(12):e50632. https://doi.org/10.1371/journal.pone.0050632
- Mofenson LM, Baggaley RC, Mameletzis I. Tenofovir disoproxil fumarate safety for women and their infants during pregnancy and breastfeeding. AIDS. 2017;31(2):213–232. https://doi.org/10.1097/QAD.000000000001313
- Nachega JB, Uthman OA, Mofenson LM, et al. Safety of tenofovir disoproxil fumarate-based antiretroviral therapy regimens in pregnancy for HIV-infected women and their infants: A systematic review and meta-analysis. J Acquir Immune Defic Syndr. 2017;76(1):1–12. Epub 2017/03/16. https://doi.org/10.1097/QAI. 0000000000001359
- Mugo NR, Hong T, Celum C, et al. Pregnancy incidence and outcomes among women receiving preexposure prophylaxis for HIV prevention: A randomized clinical trial. JAMA. 2014;312(4):362–371. Epub 2014/07/20. https://doi.org/ 10.1001/jama.2014.8735
- Callahan R, Nanda K, Kapiga S, et al. Pregnancy and contraceptive use among women participating in the FEM-PrEP trial. J Acquir Immune Defic Syndr. 2015;68(2):196–203. Epub 2015/01/16. https://doi.org/10.1097/QAI. 00000000000000413
- Bunge K, Balkus J, Noguchi L, et al. Pregnancy incidence and outcomes in women receiving tenofovir-based PrEP in the VOICE Trial. International AIDS Society; Canada: Vancouver; 2015.
- 70. Heffron R, Pintye J, Matthews LT, Weber S, Mugo N. PrEP as peri-conception HIV prevention for women and men. Curr HIV/AIDS Rep. 2016;13(3):131–139. Epub 2016/03/20. https://doi.org/10.1007/s11904-016-0312-1
- 71. Price JT, Wheeler SB, Stranix-Chibanda L, et al. Cost-effectiveness of pre-exposure HIV prophylaxis during pregnancy and breastfeeding in Sub-Saharan Africa. J Acquir Immune Defic Syndr. 2016;72(2):S145–S153. Epub 2016/06/30. https://doi.org/10.1097/QAI.000000000001063
- Mugwanya KK, Hendrix CW, Mugo NR, et al. Pre-exposure prophylaxis use by breastfeeding HIV-uninfected women: A prospective short-term study of antiretroviral excretion in breast milk and infant absorption. PLoS Med. 2016;13(9):e1002132. Epub 2016/09/28. https://doi.org/10.1371/journal.pmed. 1002132
- Moodley D, Esterhuizen T, Reddy L, et al. Incident HIV infection in pregnant and lactating women and its effect on mother-to-child transmission in South Africa. J Infect Dis. 2011;203(9):1231–1234. Epub 2011/03/15. https://doi.org/10.1093/ infdis/jir017
- Moodley D, Esterhuizen TM, Pather T, Chetty V, Ngaleka L. High HIV incidence during pregnancy: Compelling reason for repeat HIV testing. AIDS. 2009;23(10):1255–1259. Epub 2009/05/21. https://doi.org/10.1097/QAD. 0b013e32832a5934
- Drake AL, Wagner A, Richardson B, John-Stewart G. Incident HIV during pregnancy and postpartum and risk of mother-to-child HIV transmission: A systematic review and meta-analysis. PLoS Med. 2014;11(2):e1001608. https:// doi.org/10.1371/journal.pmed.1001608
- 76. Knight L, Makusha T, Lim J, Peck R, Taegtmeyer M, van Rooyen H. 'I think it is right': A qualitative exploration of the acceptability and desired future use of oral swab and finger-prick HIV self-tests by lay users in KwaZulu-Natal, South Africa. BMC Res Notes. 2017;10(1):486. Epub 2017/09/20. https://doi.org/10.1186/s13104-017-2810-7
- 77. Venter F, Majam M, Jankelowitz L, et al. South African HIV self-testing policy and guidance considerations. SAJHIVMed. 2017;18(1): 775. Epub 2017-01-31.
- Moorhouse M, Bekker LG, Black V, et al. Guideline on the management of occupational and non-occupational exposure to the human immunodeficiency virus and recommendations for post-exposure prophylaxis: 2015 Update. SAJHIVMed. 2015;16(1):399. Epub 2015-04-24.
- Botha MH, Dreyer GM. Guidelines for cervical cancer screening in South Africa. SAJGO. 2017;9(1):8–12.
- Nam KH, Kwon JY, Kim Y-H, Park Y-W. Pregnancy outcome after cervical conization: Risk factors for preterm delivery and the efficacy of prophylactic cerclage. J Gynecol Oncol. 2010;21(4):225–229. https://doi.org/10.3802/jgo.2010.21.4.225
- 81. National department of health. Sexually transmitted infections management guidelines 2015. Pretoria: National Department of Health, South Africa; 2015.
- Mudau M, Peters RP, De Vos L, et al. High prevalence of asymptomatic sexually transmitted infections among human immunodeficiency virus-infected pregnant women in a low-income South African community. Int J STD AIDS. 2018 Mar;29(4):324–333. https://doi.org/10.1177/0956462417724908. Epub 2017/08/12.
- 83. National Institute of Health. How do sexually transmitted diseases and sexually transmitted infections (STDs/STIs) affect pregnancy [homepage on the Internet]. 2017 [cited 2018 Jul 01]. Available from: https://www.nichd.nih.gov/health/topics/stds/conditioninfo/infant

- 84. International Federation of Gynecology and Obstetrics (FIGO). The fertility toolbox. action 5: Avoid meddlesome activity [homepage on the Internet]. [cited 2018 Jul 01]. Available from: http://www.fertilitytool.com/tools/basic-tool-5-treat-infertility/intermediate-care-level-sevices/action-5-avoid-meddlesome-activity/
- Sheth PM, Kovacs C, Kemal KS, et al. Persistent HIV RNA shedding in semen despite effective antiretroviral therapy. AIDS. 2009;23(15):2050–2054. Epub 2009/08/28. https://doi.org/10.1097/QAD.0b013e3283303e04
- Attia S, Egger M, Muller M, Zwahlen M, Low N. Sexual transmission of HIV according to viral load and antiretroviral therapy: Systematic review and metaanalysis. AIDS. 2009;23(11):1397–1404. Epub 2009/04/22. https://doi.org/ 10.1097/QAD.0b013e32832b7dca
- Mmeje O, Cohen C, Cohan D. Evaluating safer conception options for HIV-serodiscordant couples (HIV-infected female/HIV-uninfected male): A closer look at vaginal insemination. Infect Dis Obstet Gynecol. 2012;2012(2012):587651. Epub 2012 Aug 8.
- 88. Zafer M, Horvath H, Mmeje O, et al. Effectiveness of semen washing to prevent HIV transmission and assist pregnancy in HIV-discordant couples: A systematic review and meta-analysis. Fertil Steril. 2016;105(3):645–655. e2.
- 89. Wamai RG, Morris BJ, Bailis SA, et al. Male circumcision for HIV prevention: Current evidence and implementation in sub-Saharan Africa. J Int AIDS Soc. 2011;14:49. https://doi.org/10.1186/1758-2652-14-49
- Grund JM, Bryant TS, Jackson I, et al. Association between male circumcision and women's biomedical health outcomes: A systematic review. Lancet Glob Health. 2017;5(11):e1113–e1122. Epub 2017/10/14. https://doi.org/10.1016/S2214-109X(17)30369-8
- Division of Reproductive Health Ministry of Public Health and Sanitation. Kenya family planning guidelines for service providers. Nairobi: Kenyan Ministry of Health; 2010.
- Yeatman S, Eaton JW, Beckles Z, Benton L, Gregson S, Zaba B. Impact of ART on the fertility of HIV-positive women in sub-Saharan Africa. Trop Med Int Health. 2016;21(9):1071–1085. Epub 2016/07/03. https://doi.org/10.1111/tmi.12747
- Mayondi GK, Wirth K, Morroni C, et al. Unintended pregnancy, contraceptive use, and childbearing desires among HIV-infected and HIV-uninfected women in Botswana: Across-sectional study. BMC Public Health. 2016;16:44. Epub 2016/01/18. https://doi.org/10.1186/s12889-015-2498-3
- 94. World Health Organization. Medical eligibility criteria for contraceptive use. 5th ed. Geneva: World Health Organization; 2015.
- Olson-Chen C, Balaram K, Hackney DN. Chlamydia trachomatis and adverse pregnancy outcomes: Meta-analysis of patients with and without infection. Matern Child Health J. 2018;22(6):812–821 Epub 2018/02/09. https://doi.org/ 10.1007/s10995-018-2451-z
- Nanda K, Stuart GS, Robinson J, Gray AL, Tepper NK, Gaffield ME. Drug interactions between hormonal contraceptives and antiretrovirals. AIDS. 2017;31(7):917–952. https://doi.org/10.1097/QAD.00000000001392
- 97. Faculty of Sexual and Reproductive Health Care of the Royal College of Obstetricians and Gynaecologists. CEU clinical guidance: Drug interactions with hormonal contraception – November 2017 [homepage on the Internet]. 2017 [cited 2018 Jul 01]. Available from: file:///C://Users/Dell/Downloads/fsrh-ceuclinical-guidance-drug-interactions-with-hormonal-contraception-2017.pdf
- FHI360. Contraceptive method considerations for clients with HIV including those on ART: Provider reference tool [homepage on the Internet]. 2017 [cited 2018 Jul 01]. Available from: https://www.fhi360.org/resource/ contraceptive-method-considerations-clients-hiv-including-those-artprovider-reference-tool
- World Health Organization. Hormonal contraceptive eligibility for women at high risk of HIV. Guidance statement. Recommendations concerning the use of hormonal contraceptive methods by women at high risk of HIV [homepage on the Internet]. Geneva: WHO; 2017 [cited 2018 Jul 01]. Available from: http:// apps.who.int/iris/bitstream/10665/254662/1/WHO-RHR-17.04-eng.pdf
- 100. FHI360. Contraceptive technology and reproductive health series. Section 2 Progesterone only injectables. DMPA [serial online]. [cited 2018 Jul 01]. Available from: https://www.fhi360.org/sites/default/files/webpages/Modules/INI/2.pd15 btm

- 101. Kaplan YC, Koren G, Bozzo P. Fluconazole exposure during pregnancy. Can Fam Physician. 2015;61(8):685–686.
- 102. Martínez E, García-Viejo MA, Marcos MA, et al. Discontinuation of secondary prophylaxis for cryptococcal meningitis in HIV-infected patients responding to highly active antiretroviral therapy. AIDS. 2000;14(16):2615–2617. https://doi.org/10.1097/00002030-200011100-00029
- Spearman CW, Sonderup MW, Botha JF, et al. South African guideline for the management of chronic hepatitis B: 2013. S Afr Med J. 2013;103(5 Pt 2): 337–249. Epub 2013/08/24. https://doi.org/10.1097/00002030-200011100-00029
- Kahn BE, Brannigan RE. Obesity and male infertility. Curr Opin Urol. 2017;27(5):
 441–445. Epub 2017/07/01. https://doi.org/10.1097/MOU.000000000000017
- Broughton DE, Moley KH. Obesity and female infertility: Potential mediators of obesity's impact. Fertil Steril. 2017;107(4):840–847. Epub 2017/03/16. https:// doi.org/10.1016/j.fertnstert.2017.01.017
- Lean SC, Derricott H, Jones RL, Heazell AEP. Advanced maternal age and adverse pregnancy outcomes: A systematic review and meta-analysis. PLoS One. 2017;12(10):e0186287. Epub 2017/10/19. https://doi.org/10.1371/journal.pone. 0186287
- 107. Kushnir VA, Lewis W. HIV/AIDS and infertility: Emerging problems in the era of highly active antiretrovirals. Fertil Steril. 2011;96(3):546–553. https://doi.org/ 10.1016/j.fertnstert.2011.05.094
- Zinaman MJ, Clegg ED, Brown CC, O'Connor J, Selevan SG. Estimates of human fertility and pregnancy loss. Fertil Steril. 1996;65(3):503–509. Epub 1996/03/01. https://doi.org/10.1016/S0015-0282(16)58144-8
- 109. Wang X, Chen C, Wang L, Chen D, Guang W, French J. Conception, early pregnancy loss, and time to clinical pregnancy: A population-based prospective study. Fertil Steril. 2003;79(3):577–584. Epub 2003/03/07. https://doi.org/10.1016/S0015-0282(02)04694-0
- Gnoth C, Godehardt D, Godehardt E, Frank-Herrmann P, Freundl G. Time to pregnancy: Results of the German prospective study and impact on the management of infertility. Hum Reprod. 2003;18(9):1959–1966. Epub 2003/08/19. https://doi.org/10.1093/humrep/deg366
- 111. Slama R, Hansen OK, Ducot B, et al. Estimation of the frequency of involuntary infertility on a nation-wide basis. Hum Reprod. 2012;27(5):1489–1498. Epub 2012/03/15. https://doi.org/10.1093/humrep/des070
- 112. World Health Organization. Recent advances in medically assisted conception. Report of a WHO Scientific Group. World Health Organ Tech Rep Ser. 1992;820: 1–111. Epub 1992/01/01.
- 113. Yargawa J, Leonardi-Bee J. Male involvement and maternal health outcomes: Systematic review and meta-analysis. J Epidemiol Community Health. 2015;69(6): 604. https://doi.org/10.1136/jech-2014-204784
- 114. Kalembo FW, Zgambo M, Mulaga AN, Yukai D, Ahmed NI. Association between male partner involvement and the uptake of prevention of mother-to-child transmission of HIV (PMTCT) interventions in Mwanza District, Malawi: A retrospective cohort study. PLoS One. 2013;8(6):e66517. https://doi.org/10.1371/ journal.pone.0066517
- 115. World Health Organization. Updates on HIV and infant feeding. Geneva: World Health Organization; 2016.
- Schliep KC, Mitchell EM, Mumford SL, et al. Trying to conceive after an early pregnancy loss: An assessment on how long couples should wait. Obstet Gynecol. 2016;127(2):204–212. Epub 2016/03/05. https://doi.org/10.1097/ AOG.000000000001159
- 117. Brotman RM, Klebanoff MA, Nansel TR, et al. A longitudinal study of vaginal douching and bacterial vaginosis A marginal structural modeling analysis. Am J Epidemiol. 2008;168(2):188–196. https://doi.org/10.1093/aje/kwn103
- van Oostrum N, De Sutter P, Meys J, Verstraelen H. Risks associated with bacterial vaginosis in infertility patients: A systematic review and meta-analysis. Hum Reprod. 2013;28(7):1809–1815. Epub 2013/04/02. https://doi.org/10.1093/ humrep/det096
- 119. Mirmonsef P, Krass L, Landay A, Spear GT. The role of bacterial vaginosis and trichomonas in HIV transmission across the female genital tract. Curr HIV Res. 2012;10(3):202–210. https://doi.org/10.2174/157016212800618165

Appendices starts on the next page \rightarrow

Appendix 1: Prepregnancy counselling - Checklist and key messages

Prepregnancy counselling should ensure an informed choice about reproductive options, including any risks and costs involved with each strategy, as well as the likely chances of success.

Prepregnancy counselling should include the following:

- A summary of available data on the safety of different strategies, and the impact of combining strategies to optimise risk reduction.
- All safer conception strategies are considered risk reduction strategies and no provider should guarantee a risk-free process.
- The importance of viral suppression for the HIV-positive partner with continued full adherence to ART (undetectable equals uninfectious: U=U) should be clearly explained.
 - Because VL cannot be monitored continuously, full adherence is key to this approach, particularly if it is to be used in isolation, without any other strategy.
 - Should there be an interruption in ART drug supply, or suboptimal adherence, at any point the client must alert their provider and pregnancy attempts should be deferred until viral suppression can be reconfirmed or other prevention strategies introduced.
- A discussion of PrEP as an option in certain situations, especially where viral suppression may not be guaranteed, for example, HIV-positive partner recently initiated ART or concerns about adherence, not yet engaged in care or of unknown HIV status.
- The importance of regular STI screening.
- The need to assess for reduced fertility at an early stage to avoid the possibility of prolonged risk exposure during ongoing pregnancy attempts in the context of infertility where a couple has not conceived after at least six months of correctly timed pregnancy attempts.

- The risk of transmission to a non-infected partner and MTCT if the female partner is HIV-infected, or becomes HIV-infected, and is not established on ART with an undetectable VL.
- The importance of reporting any pregnancy as soon as possible to ensure early access to antenatal care so that maternal healthcare and PMTCT interventions can be optimally provided throughout the pregnancy.
- Information about available PMTCT strategies for use throughout the pregnancy and breastfeeding period.
- The importance of lifelong adherence to ART for any HIVpositive partner, for their own health and the prevention of horizontal and, for women living with HIV, vertical HIV transmission.
- All female partners, regardless of HIV status, should be started on folic acid supplementation, as per local guidelines, prior to undertaking pregnancy attempts.

Key counselling points about conception options

Prepregnancy counselling should include the presentation of all safer conception options so that the individual or couple can make an informed decision about which strategy, or combination of strategies, they would like to use:

- Condomless intercourse, even without peak fertility timing, is now considered a very safe option in the setting of consistent ART use with confirmed viral suppression (< 200 copies/mL), ongoing full adherence and STI screening for both partners, where possible.
- Where viral suppression cannot be confirmed, explore additional strategies including limiting condomless intercourse to the peak fertile window, PrEP and MMC.
- In resource-intensive settings, explore pros and cons of undertaking more costly conception options, including sperm washing and IUI, IVF or ICSI.

Appendix 2: Determining a woman's fertile window

The basics: Ensure that clients understand how a woman's reproductive cycle works. This is often poorly understood and forms the basis for optimising the strategy of timed condomless sex or self-insemination for safer conception.

Remember: For those HIV-affected couples who are U=U, precise timing of condomless sex to the fertile window is not considered necessary. If they are comfortable to do so, the couple should be advised to have regular, condomless sex, two or three times per week spread out equally over each week when the woman is not menstruating. For those couples who are anxious about multiple condomless sex acts, the strategy of timing condomless sex to limit them to the days of highest fertility can be explained.

Explain the following:

- When an HIV-affected couple is advised to, or chooses to, limit
 their condomless sex acts to peak fertility, determining a
 woman's fertile period is necessary to establish the timing of
 periovulatory intercourse. There are various ways in which a
 woman's fertile period can be determined. The methods
 described here presume normal fertility and require minimal
 resources.
- In situations where a woman's fertility may be impaired, more resource-intensive methods such as Day 21 progesterone measurements or serial ultrasound monitoring, with or without ovulation stimulation through clomiphene administration, may be used by a reproductive specialist. These more intensive methods may also be used in women living with HIV (who have presumed normal fertility) in order to increase their chance of fertility prediction.

Fertile dates

The average normal duration of a menstrual cycle is 28 days. The first day of a woman's menstrual period is considered to be Day 1 of her menstrual cycle. Ovulation is anticipated to occur 14 days before the next period is due to start. Her fertile period would be from five days before predicted ovulation up until 1–2 days after ovulation. For example, in a woman whose cycle is 28 days long, ovulation would be assumed to occur on Day 14. The woman's fertile period would therefore occur between Days 9 and 16 of her menstrual cycle. This creates a seven-day window. This may be narrowed down to a peak fertile window of four days if the couple would like to minimise risk exposure further. This would be calculated as two days before predicted ovulation, the day of ovulation and one day after predicted ovulation.

However, menstrual cycle length may differ considerably between women and may even differ from month to month for an individual woman. It is therefore essential that a woman keeps a record of her menstrual cycle (typically taking into account the first day of her menstrual period) in order to determine an average menstrual cycle length. It is important to explain to patients that regular menstrual cycles may not necessarily indicate that ovulation has occurred. Ovulation is less likely to be occurring in women whose cycle is 24 days or less or 35 days or longer. There are now several mobile phone applications that are available for free that can assist women to keep track of their cycles and to predict ovulation. This can be a very helpful resource. Examples include CycleBeads™ and Dot™. It may take up to four months to establish an average cycle length where cycles are irregular and the more months that are recorded the more accurate the timing can become when using this method.

Ovulation prediction kits (for urine and saliva)

A number of over-the-counter products are available that enable ovulation prediction. These methods may utilise sampling and analysis of either urine or saliva and detect the surge of luteinising hormone that occurs immediately before ovulation. These test kits are becoming more affordable and can limit risk exposure to just two days per cycle because of their high levels of accuracy. The use of ovulation prediction kits can be particularly useful for women with irregular cycles where the calendar method is often not as helpful. In women where there may be a concern about anovulatory cycles, ovulation test kits may also help to identify if the luteinising hormone surge is not happening and there is a need for further investigation and management to promote ovulation.

Cervical mucus monitoring

Monitoring the cervical mucus changes that occur around the time of ovulation is also a useful means to identify peak fertility. During non-fertile days, the cervical mucus is thick and acidic. In contrast, during fertile days, the mucus undergoes a change to become thin, profuse, transparent and 'stretchy' (spinnbarkeit), like raw egg white. A woman's awareness of these changes in her cervical mucus may help her to predict her fertile period and guide her pregnancy attempts. However, this method may not be as easy to use for some women, particularly those who use certain hygiene practices including douching or vaginal drying, as the cervical mucus is disrupted or washed away so changes in vaginal secretions may not be as easily observed. If the provider gathers a history of vaginal hygiene practices, it is advisable to counsel the client against such practices as there may be an association between vaginal douching or drying and increased rates of bacterial vaginosis, 117 which in turn may be associated with increased rates of HIV transmission and pregnancy loss. 118,119

Appendix 3: Low-technology sperm collection and self-insemination techniques

Artificial insemination is the process whereby semen is introduced into the female reproductive tract other than by sexual intercourse. It may be intrauterine or vaginal, the former being a specialist procedure. The latter is a low-risk procedure that can be carried out by a healthcare provider or at home by the patient herself or her male partner.

It is advisable that vaginal insemination be attempted at the most fertile time in the menstrual cycle, as described above.

Semen needs to be provided in a clean receptacle, either by male ejaculation into a condom during intercourse or by male ejaculation into a clean specimen jar provided for the purpose. The semen (most men ejaculate 1.5 mL) should be inseminated as soon as possible, and within an hour of ejaculation. If the ejaculate is collected from a condom the couple must ensure that the condom is one that does not include spermicide and the transfer to syringe or clean jar should be done immediately, as latex condoms can cause sperm immobility if exposure is prolonged.

Other equipment to carry out the vaginal insemination would include a 'turkey baster', 5 mL or 10 mL plastic needleless syringe or plastic disposable pipette. These items should be supplied to prospective couples or individuals along with the instructions in the diagram.

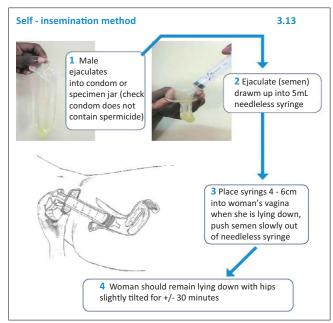


FIGURE 1-A3: Diagram of self-insemination.